

Heal Harm Protect

Table of Contents

Executive Summary	3	Graphic System	43
Concept Diagram Audience and Goals Client Venue Thesis Statement Simplified Plan Exterior Wayfinding Exterior Wayfinding Location Plan Introduction The Village Storytelling Marriage Display Case Ghost Silhouettes Local Community Objects Fireside Seanchai Birth Festival Death The Otherworld	4 5 6 7 8 9 10 11-12 13 14 15-16 17 18 19 20 21-22 23 24 25 26	Color Palette & Typography Graphic Look and Feel Logo Poster & Marketing Collateral Post Engagement Collateral Graphic Family Exhibit Intro Image Exhibit Intro Elevation Exhibit Intro Side Elevation & Plan Area Intro Sign Image Area Intro Sign Elevations Content Graphics Image Content Graphics Elevations Label Rail Image Label Rail Elevations Directive Image & Elevation Exterior Wayfinding Image Exterior Wayfinding Image Interior Wayfinding Image Interior Wayfinding Elevation	44 45 46 47 48-50 51 52 53 54 55 56 57 58 59 60 61 62 63 64 65
Schedules and Lists	27	Exhibition Detailing	66
Graphic Schedule Graphic Specs AV Schedule Material Schedule Material Plan Lighting Schedule Artifact List General Plan Dimension Plan Graphic Location Plan Power and Data Plan Gallery Sections	28-30 31 32 33 34 35 36 37 38 39 40 41-42	Area 1 Image Area Detail Plan Elevations and Details Content Graphic Detailing Community Object Case Detailing Area 2 Image Area Detail Plan Elevations and Details Technifex Fire Detailing Storytelling Performance Detailing	67 68 69-70 71 72 73 74 75 76



Caroline Siavichay

PROJECT	Heal Harm Protect
CLIENT	National Museum of Ireland
DATE	12.06.23

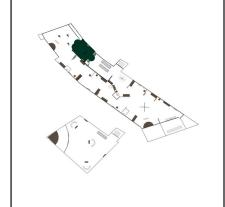
GRAPHIC TYPE

GRAPHIC NO.

SCALE

NOTES

KEY PLAN



PAGE NO.





Executive Summary

Conceptual Approach Statement

To foster community connection by creating a space that gives a sense of ownership and accessibility to local community members while engaging all visitors in an immersive cultural experience that brings the magic of Irish folk customs to life in an unforgettable way.



Caroline Siavichay

PROJECT	Heal Harm Protect
CLIENT	National Museum of Ireland
DATE	12.06.23

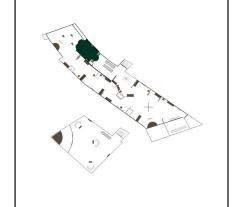
GRAPHIC TYPE

GRAPHIC NO.

SCALE

NOTI


KEY PLAN



PAGE NO.



Concept Diagram





Caroline Siavichay

PROJECT Heal Harm Protect

CLIENT National Museum of Ireland

DATE 12.06.23

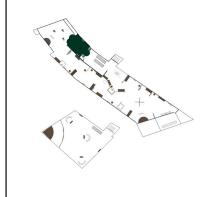
GRAPHIC TYPE

GRAPHIC NO.

SCALE

NOTES

KEY PLAN



PAGE NO.



Audience & Goals

AUDIENCE

Families + School Groups, Professional/Hobbyists, Explorers

Tourists (May - September)

Locals (October - April)

GOALS

PROJECT:

- Expand audience
- Increase attendance
- · Modernize design approach
- Serve the stories of objects in the National Folklife Collection

EDUCATIONAL:

- Understand significance of nature and elements in Irish folklore and culture
- Learn new stories
- Understand how folklore has impacted life, community and culture in the past and today

EXPERIENCE:

- Feel transported by atmospheric designand engaged by content
- Shock & awe
- See familiar content in new way
- Multi-sensory

SOCIAL:

- Create connection between community/fellow viewers
- Encourage prosocial behavior
- Use design techniques to foster communal atmosphere and activities



Caroline Siavichay

PROJECT Heal Harm Protect

CLIENT National Museum of Ireland

DATE 12.06.23

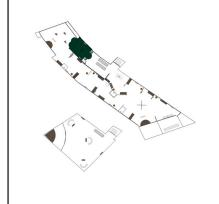
GRAPHIC TYPE

GRAPHIC NO.

SCALE

NOTES

KEY PLAN



PAGE NO.



Client

NATIONAL MUSEUM OF IRELAND - COUNTRY LIFE

MISSION:

"TO COLLECT, CARE FOR,
MANAGE & INTERPRET
THE COLLECTIONS
WHILE MAKING THEM
ACCESSIBLE AS A
SOURCE OF LEARNING
AND ENJOYMENT FOR A
WIDE RANGE OF DIVERSE
AUDIENCES."



LOCATION & INFO

- Turlough Park, Castlebar, Co. Mayo
- Free Admisson
- Tuesday to Saturday, 10am to 5pm
- Sunday and Monday, 1pm to 5pm
- Closed Christmas Day, St. Stephen's Day and Good Friday
- Wheelchair Accessible

HISTORY

Turlough Park House was owned by the Fitzgerald family until 1991 when it was purchased by Mayo County Council.

In 1995, the council made the decision to locate part of the National Museum of Ireland here. The Museum's Folklife collections had been stored for a long time in Daingean, Co. Offaly, awaiting a suitable venue. As the house was not suitable as a major exhibition space, a new building housing the museum galleries was purpose-built alongside it.



Caroline Siavichay

PROJECT Heal Harm Protect

CLIENT National Museum of Ireland

DATE 12.06.23

GRAPHIC TYPE

GRAPHIC NO.

SCALE

NOTES

KEY PLAN



PAGE NO.



Venue

NATIONAL MUSEUM OF IRELAND - COUNTRY LIFE 01.FEB.2024 - 31.JAN.2025

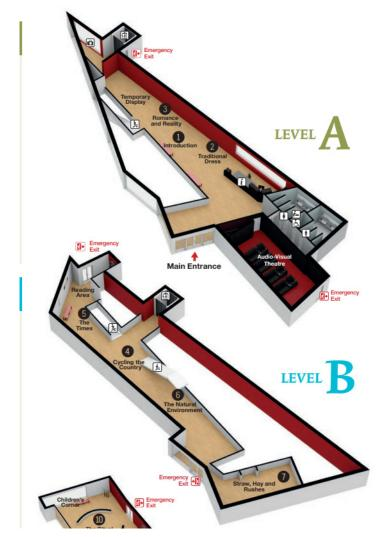


1. Glasshouse

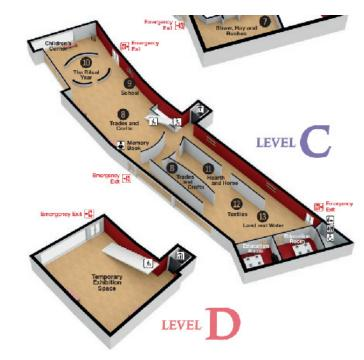
- 4. Greenway
- 2. Model Thatch Cottage
- 5. 18th Century Ruin

3. Oldest Tree

6. Round Tower



Gallery Floor Plans



Gallery Floor Plans



Caroline Siavichay

Heal Harm Protect PROJECT CLIENT National Museum of Ireland 12.06.23 DATE GRAPHIC TYPE

GRAPHIC NO.

SCALE

NOTES

KEY PLAN



PAGE NO.

8



Graduate Studies

Thesis Statement

Modern museums have become more than spaces for academic exploration that solely foster intellectual well-being. These modern institutions have evolved into sacred spaces of community ritual and synergy that are fostering social well-being in an unprecedented way.

However, this phenomenon of societal cohesion and well-being is going largely underutilized, as many exhibitions are still designed with primarily intellectual learning outcomes in mind.

Understanding why and just how deeply the use of museums as ritual spaces can positively impact the social well-being of a surrounding community gives designers the opportunity to expand the scope of their intended project outcomes to include goals of fostering prosocial behavior and improving societal well-being.

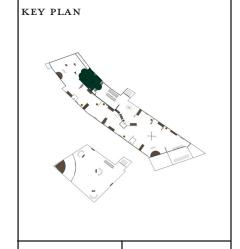
Through the sequencing of design elements to strategically include moments of shared group experiences, both synchronous and complementary, interspersed with opportunities for individual rest and reflection, museums can accomplish these goals in order to better contribute to the overall well-being of communities.



Caroline Siavichay

PROJECT	Heal Harm Protect
CLIENT	National Museum of Ireland
DATE	12.06.23
GRAPHIC TYPE	
GRAPHIC NO.	
SCALE	

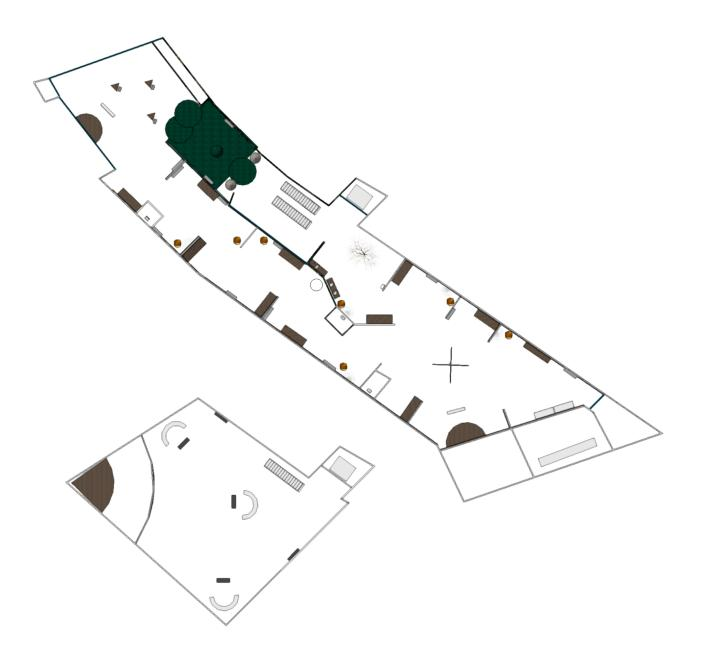
NOTES



PAGE NO.



Simplified Plan



1 Level C & D Plan
Scale: 1/32" = 1'-0"



Caroline Siavichay

PROJECT Heal Harm Protect

CLIENT National Museum of Ireland

DATE 12.06.23

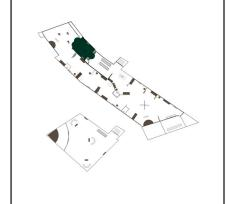
GRAPHIC TYPE

GRAPHIC NO.

SCALE

NOTES

KEY PLAN



PAGE NO.



Exterior Wayfinding



Entrance Banners

Upon entering the museum grounds from the highway, visitors will see a banner advertising the exhibition and providing information about when and where it can be found in the museum.

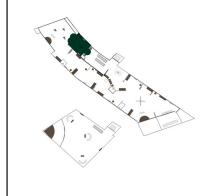


Caroline Siavichay

Heal Harm Protect
National Museum of Ireland
12.06.23

KEY PLAN

NOTES



PAGE NO.



Exterior Wayfinding









Will-o-the-Wisp Guides

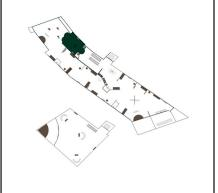
In their inactive state, the wayfinding structures will appear to be semi-transparent blue glass orbs. As visitors approach, the orbs will be activated by motion sensors that turn on the internal illumination and reveal the gold writing that provides information about the location and dates of the exhibit. This will not only inform and intrigue visitors about the exhibit by creating an atmosphere of magic and mystery, it will also aid in orienting visitors toward the museum while traversing the extensive grounds.



Caroline Siavichay

PROJECT	Heal Harm Protect
CLIENT	National Museum of Ireland
DATE	12.06.23
GRAPHIC TYPE	G
GRAPHIC NO.	08A.01.GR01
SCALE	
NOTES	


KEY PLAN



PAGE NO.



Exterior Wayfinding Location Plan

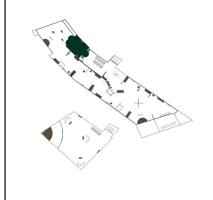




Caroline Siavichay

PROJECT	Heal Harm Protect
CLIENT	National Museum of Ireland
DATE	12.06.23
GRAPHIC TYPE	
GRAPHIC NO.	
SCALE	
NOTES	

KEY PLAN



PAGE NO.



Introduction



A Million Welcomes

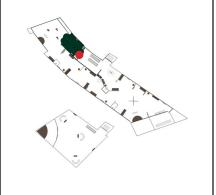
Upon entry, visitors will see the introductory panel to the left, which will give them a basic overview of the exhibit and help them to easily identify the entry. They will also see a large iron welcome sign over the entry supported by two stone pillars, which makes reference to the stone and iron gates of the rural Irish fields. Beyond the gates, they will see the "field area" marked by interactive LED flooring and a small "fairy hill". On the mural covered walls of this area there will be signage that teaches visitors about the folk custom of avoiding building homes wherever there is a "fairy path", where it is said the fairies cross during the night. These fairy paths are made visible by gold illuminated footprints left by visitors on the interactive flooring, which places visitors into the narrative of the exhibit by informing them that no village can be built in this area and we must search for land with no fairy paths. This will set the precedence of the narrative and contribute to an immersive, moody atmosphere of magic.



Caroline Siavichay

PROJECT	Heal Harm Protect
CLIENT	National Museum of Ireland
DATE	12.06.23
GRAPHIC TYPE	A & B
GRAPHIC NO.	01.A01.GR03-04
SCALE	
NOTES	

KEY PLAN



PAGE NO.



The Village



Building a Community

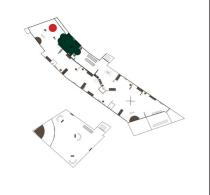
In this area, visitors will learn about the protective folk custom of burying significant objects under the foundation once an appropriate place to build a home has been found. Visitors will first see a wall that shows a wall mural of a cottage built on a hill. There will be hidden panels of smart glass within the mural. These panels will be initially undetectable to observers, as in their inactive state they display a smart film that blends with the mural. There will be directive graphics on the floor which direct visitors to stand close to the wall. Upon standing on the floor graphics, the nearby panels of motion sensor smart glass will be activated and the film that matches the mural will disappear, turning them to clear glass and exposing small display cases within the wall that showcase artifacts that were found buried under foundations for protective purposes. There will be label copy in the display cases providing more information about the objects.



Caroline Siavichay

PROJECT	Heal Harm Protect
CLIENT	National Museum of Ireland
DATE	12.06.23
GRAPHIC TYPE	F
GRAPHIC NO.	02A.02.GR01
SCALE	
NOTES	

KEY PLAN



PAGE NO.



The Village








Protecting Your Home

Next in this area, there will be several triangular display cases showing more protective artifacts. Near these cases, there will be interactive screens that give more information about the protective qualities that these once-buried objects posess. The screens then allow visitors to draw an item that they feel is protective in nature and that they would bury under their own home for that purpose. These drawings are then projected on the back wall mural that depicts rolling gold and green hills. This allows for a moment of introspection while also contributing to a larger whole. Seeing the drawings of other visitors projected on the wall will also aid in building feelings of community and connection, as well as empathy for others.







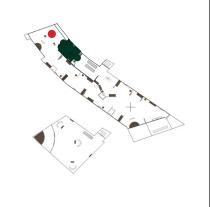
Caroline Siavichay

PROJECT	Heal Harm Protect
CLIENT	National Museum of Ireland
DATE	12.06.23
GRAPHIC TYPE	AV4
GRAPHIC NO.	02A.02.GR08
SCALE	

NOTES




KEY PLAN



PAGE NO.



Storytelling



Gather 'round

Storytelling areas feature a small stage for the performer, a bench for visitors to sit and listen, and a large dark green wall. Here, visitors will learn traditional tales from Irish folklore told in a traditionally Irish dramatic fashion, which allows visitors to experience an authentic piece of local culture rather than just reading about it. As each storytelling session proceeds, the dark green wall will feature projection mapped images that enhance the storytelling by interacting with the performer and help to bring the tales to life. This will aid in creating a communal atmosphere by casting all visitors in the role of the audience and allowing them to share a common experience of witnessing an event in synchrony. The projection mapping will also aid in creating an atmosphere of magic and mystery.

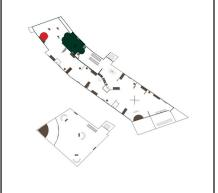


Caroline Siavichay

Heal Harm Protect
National Museum of Ireland
12.06.23
AV3
02A.02.GR18

KEY PLAN

NOTES



PAGE NO.



Marriage



Something Old, Something New

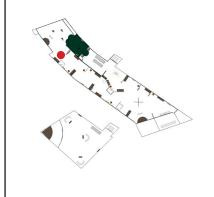
Marriage is the first space that is meant to feel as though it is the interior of a home, as each home interior area is based around a special day in the home. After entering through a golden archway of trees, visitors will see limstone-washed walls. Hanging from the ceiling will be golden branch chandeliers, meant to symbolize the peat and rush torches traditionally used to light homes. They will also see large stone panels with main quotes/pull out facts cut into the stone. These quotes/facts will be backlit in a way that makes them seem to flicker like a fire in a stone hearth. There will also be content info graphic panels shaped like rounded windows on the walls. These give in depth information about the customs and beliefs related to the artifacts on display. There will also be display cases with artifacts related to weddings and marriage. On the back wall inside the display case, there will be projected silhouettes interacting with the artifacts. Visitors will also be able to view special related items collected from the local community and hear first hand accounts about them. They will also be able to record their own stories in the Fireside Seanchai booths. The overall atmosphere is cozy and communal with a vein of magical mystery running through it.



Caroline Siavichay

PROJECT	Heal Harm Protect
CLIENT	National Museum of Ireland
DATE	12.06.23
GRAPHIC TYPE	С
GRAPHIC NO.	03A.01.GR01
SCALE	
NOTES	

KEY PLAN



PAGE NO.



Display Case Ghost Silhouettes









A Beautiful Haunting

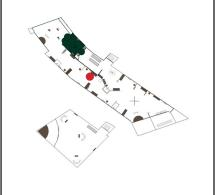
Throughout the areas of the exhibit that are meant to feel like home interiors on important days, there will be large cases displaying relevant artifacts from the National Folklore Collection. On the back wall inside each display case, there will be projected silhouettes that are meant to represent the ghosts of the original owners of the artifacts. The silhouettes will interact with the artifacts as they would have on these special days (marriages, births, festivals and deaths). The silhouettes will glide in and out of view at regular intervals and are not activated by visitors, creating the sense that these ghosts are not aware of the visitors and are existing in their own realm where they replay these important, treasured moments from their old lives. When a ghost "picks up" an object, it will appear as a silhouette in their hand, creating the illusion that they are pulling the ghost of a former life out of the object.



Caroline Siavichay

PROJECT	Heal Harm Protect
CLIENT	National Museum of Ireland
DATE	12.06.23
GRAPHIC TYPE	
GRAPHIC NO.	
SCALE	


KEY PLAN



PAGE NO.



Local Community Objects









Local Legacies

Throughout the areas of the exhibit that are meant to feel like home interiors on important days, there will be rounded smart glass cases containing items collected from the local community. These items will be both important to their owners and relevant to the area that they are placed in (marriage, birth, festivals or death). In their inactive state, the glass will have an opaque frosted appearance. Next to the case on a golden branch table, there will be a recreation of an item related to the special object- for example, on the table next to the collected wedding dress there will be a small sewing kit. This related item on the table will have a directive graphic that instructs visitors to touch the object to activate the display. Once activated, a first person narrative recorded by the owner of the collected object will play through directional mics. As it plays, the smart glass on the object case will begin to become transparent, slowly revealing the object inside.



Caroline Siavichay

PROJECT	Heal Harm Protect
CLIENT	National Museum of Ireland
DATE	12.06.23
GRAPHIC TYPE	
GRAPHIC NO.	Е
SCALE	03A.01.GR15
NOTES	

KEY PLAN



PAGE NO.



Fireside Seanachai



Tell Us a Tale

In the Marriage, Birth and Festival areas, there will be brick booths with an interactive screen inside. On the back wall, there will be a fire gobo projection giving the impression of a hearth fire. On the side wall, there will also be a content graphic giving information about the tradition of the seanchai, who are the fireside storytellers of Ireland. On the interactive touch screen, visitors will be encouraged to respond to one of the prompt questions on the screen by recording their own short story about a day in their own life related to the content area (marriage, birth or festival). This story will later be shared with another visitor. Once they finish recording, they will receive a small card with a QR code on it that will allow them to listen to a story that another visitor to the booth has recorded. This is also how their story will be shared with another visitor.



Caroline Siavichay

PROJECT	Heal Harm Protect
CLIENT	National Museum of Ireland
DATE	12.06.23
GRAPHIC TYPE	AV4
GRAPHIC NO.	03A.01.GR06
SCALE	
NOTES	

KEY PLAN

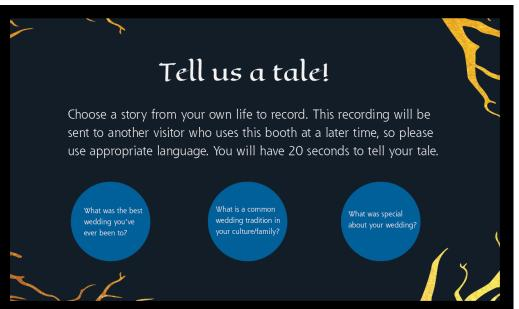


PAGE NO.

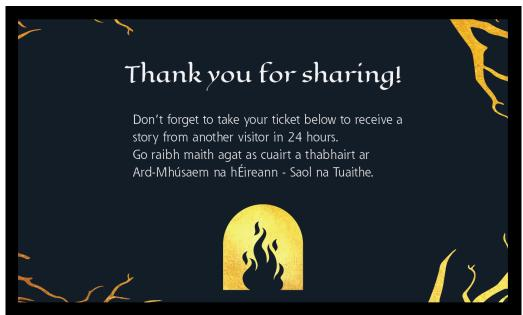


Fireside Seanchai Graphic Storyboard









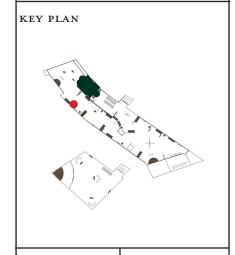






Caroline Siavichay

PROJECT	Heal Harm Protect
CLIENT	National Museum of Ireland
DATE	12.06.23
GRAPHIC TYPE	AV4
GRAPHIC NO.	03A.01.GR06
SCALE	
NOTES	



PAGE NO.



Birth



Keeping the Fairies Away

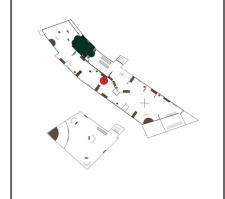
Birth is the second space that is meant to feel as though it is the interior of a home. After entering through a golden archway of trees, visitors will see limstone-washed walls. Hanging from the ceiling will be golden branch chandeliers, meant to symbolize the peat and rush torches traditionally used to light homes. There will be a well that visitors can pull water from which activates a small magical light show on the water. They will also see large stone panels with main quotes/pull out facts cut into the stone. These quotes/facts will be backlit in a way that makes them seem to flicker like a fire in a stone hearth. There will also be content info graphic panels shaped like rounded windows on the walls. These give in depth information about the customs and beliefs related to the artifacts on display. There will also be display cases with artifacts related to birth and childbearing. On the back wall inside the display case, there will be projected silhouettes interacting with the artifacts. Visitors will also be able to view special related items collected from the local community and hear first hand accounts about them. They will allso be able to record their own stories in the Fireside Seanchai booths. The overall atmosphere is cozy and communal with a vein of magical mystery running through it.



Caroline Siavichay

PROJECT	Heal Harm Protect
CLIENT	National Museum of Ireland
DATE	12.06.23
GRAPHIC TYPE	
GRAPHIC NO.	
SCALE	
NOTES	

KEY PLAN



PAGE NO.



Festival



Fire Festivals

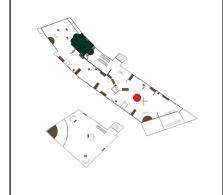
Festival is the third space that is meant to feel as though it is the interior of a home. After entering through a golden archway of trees, visitors will see limstone-washed walls. Hanging from the ceiling will be golden branch chandeliers, meant to symbolize the peat and rush torches traditionally used to light homes. There will be another performance area with projection mapping. There will also be a wall of peppers ghost illustions showing both the ordinary and magical uses of common objects. They will also see large stone panels with main quotes/pull out facts cut into the stone. These quotes/facts will be backlit in a way that makes them seem to flicker like a fire in a stone hearth. There will also be content info graphic panels shaped like rounded windows on the walls. These give in depth information about the customs and beliefs related to the artifacts on display. There will also be display cases with artifacts related to the 4 fire festivals - Imbolc, Beltane, Lughnasadh and Samhein. On the back wall inside the display case, there will be projected silhouettes interacting with the artifacts. There will also be a special display case meant to mimic the shape and decoration of a maypole, an importat object from the Beltane festival. Visitors will also be able to view special related items collected from the local community and hear first hand accounts about them. They will allso be able to record their own stories in the Fireside Seanchai booth. The overall atmosphere is cozy and communal with a vein of magical mystery running through it.



Caroline Siavichay

PROJECT	Heal Harm Protect
CLIENT	National Museum of Ireland
DATE	12.06.23
GRAPHIC TYPE	
GRAPHIC NO.	
SCALE	
NOTES	

KEY PLAN



PAGE NO.



Death



A Wish in the Wind

Death is the final space that is meant to feel as though it is the interior of a home. After entering through a golden archway of trees, visitors will see limstone-washed walls. Hanging from the ceiling will be golden branch chandeliers, meant to symbolize the peat and rush torches traditionally used to light homes. They will also see large stone panels with main quotes/pull out facts cut into the stone. These quotes/facts will be backlit in a way that makes them seem to flicker like a fire in a stone hearth. There will also be content info graphic panels shaped like rounded windows on the walls. These give in depth information about the customs and beliefs related to the artifacts on display. There will also be display cases with artifacts related to illness, death and grieving. On the back wall inside the display case, there will be projected silhouettes interacting with the artifacts. The main activity will be the Wishing Tree. There will be a large recreation of an autumnal tree and several writing stations. At the writing stations, there will be small paper cards with ribbons attached, markers, and directive graphics that instruct visitors to use the materials to write down their wishes and then hang them on one of the tree branches. There is also an interactive screen that allows visitors to input their wishes digitally. These digital wishes will then be projected on the wall as though they are being carried in the wind. The overall atmosphere is cozy and communal with a vein of magical mystery running through it.

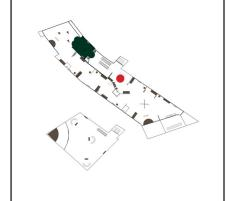


Caroline Siavichay

PROJECT	Heal Harm Protect
CLIENT	National Museum of Ireland
DATE	12.06.23
GRAPHIC TYPE	
GRAPHIC NO.	
SCALE	

KEY PLAN

NOTES



PAGE NO.



The Otherworld







Beyond the Veil

The Otherworld is situated on a lower level than the rest of the exhibition. Upon entry visitors will see silver glittering rock walls and trees and a silver glittering carpet, as well as content information graphics that teach them about the storied history of the Otherworld and the practice of divination used to decipher messages from the fairies and ghosts who reside there. There will also be bins with small UV flashlights and directive graphics instructing visitors to take one. Attached to the end of each flashlight is a card that shows multiple Irish symbols that are hidden in UV paint around the area. Visitors are instructed to use their UV flashlights to find the hidden symbols, then use their cards to "decipher the messages" left for them through the hidden symbols. There is also a walled off performance area where visitors will experience one last traditional Irish folktale performance with interactive projection mapping. This is the most experiential space of the exhibition and has an atmosphere of otherworldly fantasy.



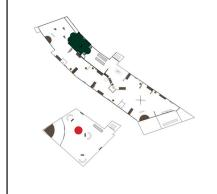
Caroline Siavichay

Heal Harm Protect
National Museum of Ireland
12.06.23

NOTES

SCALE

KEY PLAN



PAGE NO.





Schedules & Lists

Graphic Schedule

GRAPHIC #	SPEC #	DESCRIPTION	GRAPHIC #	SPEC #	DESCRIPTION
01A.01.GR01	F	Open Countryside	03A.01.GR07	D	Fireside Seanchai
01A.01.GR02	F	Open Village Countryside	03A.01.GR08	AV4	Marriage Share A Story
01A.01.GR03	G	Indoor Wayfinding	03A.01.GR09	D	Content Info & Photos
01A.01.GR04	A	Intro Info Panel	03A.01.GR10	D	Quote/Streaker Fact Panel
01A.01.GR05	В	Welcome Sign	03A.01.GR11	D	Quote/Streaker Fact Panel
02A.01.GR01	AV1	Fairy Path Digital Flooring	03A.01.GR12	D	Content Info & Photos
02A.01.GR02	D	Quote/Streaker Fact Panel	03A.01.GR13	AV3	Silhouette Projection
02A.01.GR03	D	Content Info & Photos	03A.01.GR14	D	Label Rail
02A.01.GR04	D	Content Info & Photos	03A.01.GR15	D	Quote/Streaker Fact Panel
02A.01.GR05	D	Quote/Streaker Fact Panel	03A.01.GR16	Е	Community Object Directive
02A.02.GR01	D	Motion Sensor Reveal Wall	03A.01.GR17	Е	Birth Well Directive
02A.02.GR02	Е	Buried Object Directive	03A.01.GR18	F	House Yard Mural
02A.02.GR03	Е	Buried Object Directive	03A.01.GR19	Е	Community Object Directive
02A.02.GR04	AV3	Foundation Drawings	03A.01.GR20	AV3	Silhouette Projection
02A.02.GR05-07	D	Small Info Label	03A.01.GR21	D	Label Rail
02A.02.GR08	AV4	Foundation Drawing Activity	03A.01.GR22	D	Content Info & Photos
02A.02.GR09-11	D	Small Info Label	04A.01.GR01	C	Birth Area Intro
02A.02.GR12	AV4	Foundation Drawing Activity	04A.01.GR02	Е	Community Object Directive
02A.02.GR13-15	D	Small Info Label	04A.01.GR03	D	Content Info & Photos
02A.02.GR16	AV4	Foundation Drawing Activity	04A.01.GR04	D	Quote/Streaker Fact Panel
02A.02.GR17	AV3	Story 1 Projection Mapping	04A.01.GR05	D	Quote/Streaker Fact Panel
03A.01.GR01	C	Marriage Area Intro	04A.01.GR06	D	Content Info & Photos
03A.01.GR02	D	Quote/Streaker Fact Panel	04A.01.GR07	AV3	Silhouette Projection
03A.01.GR03	D	Content Info & Photos	04A.01.GR08	D	Label Rail
03A.01.GR04	D	Content Info & Photos	04A.01.GR09	D	Label Rail
03A.01.GR05	AV3	Silhouette Projection	04A.01.GR10	AV3	Silhouette Projection
03A.01.GR06	D	Label Rail	04A.01.GR11	F	Open Village Countryside



Caroline Siavichay

PROJECT	Heal Harm Protect
CLIENT	National Museum of Ireland
DATE	12.06.23

GRAPHIC TYPE

GRAPHIC NO.

SCALE

NOTES

KEY PLAN



PAGE NO.

School of Graduate Studies

Graphic Schedule

GRAPHIC #	SPEC #	DESCRIPTION	GRAPHIC #	SPEC #	DESCRIPTION
O4A.O1.GR12 O4A.O1.GR13 O4A.O1.GR14 O4A.O1.GR15 O4A.O1.GR16 O4A.O1.GR17 O4A.O1.GR18 O4A.O1.GR19 O4A.O1.GR20 O4A.O1.GR21 O4A.O1.GR21 O4A.O1.GR21 O4A.O1.GR01 O5A.O1.GR02 O5A.O1.GR03 O5A.O1.GR03 O5A.O1.GR04 O5A.O1.GR05 O5A.O1.GR06 O5A.O1.GR07 O5A.O1.GR07 O5A.O1.GR09 O5A.O1.GR09 O5A.O1.GR10	EDDAV3DDAV4DDDAV4DDDAV3AV3DDDAV3AV3DDDAV3	Birth Well Directive Quote/Streaker Fact Panel Content Info & Photos Silhouette Projection Label Rail Content Info & Photos Birth Share A Story Screen Fireside Seanchai Content Info & Photos Quote/Streaker Fact Panel Community Object Directive Festival Area Intro Beltane Field Mural Fireside Seanchai Festival Share A Story Screen Content Info & Photos Content Info & Photos Label Rail Silhouette Projection Story 2 Projection Mapping Content Info & Photos	O5A.O1.GR17 O5A.O1.GR18 O5A.O1.GR19 O5A.O1.GR20 O5A.O1.GR21 O5A.O1.GR01 O6A.O1.GR02 O6A.O1.GR02 O6A.O1.GR03 O6A.O1.GR04 O6A.O1.GR05 O6A.O1.GR06 O6A.O1.GR07 O6A.O1.GR09 O6A.O1.GR10 O6A.O1.GR11 O6A.O1.GR11 O6A.O1.GR12 O6A.O1.GR12 O6A.O1.GR13 O6A.O1.GR01 O7A.O1.GR01	D E AV3 D D C AV3 D D E E E AV4 AV3 D D E	Content Info & Photos Community Object Directive Silhouette Projection Label Rail Content Info & Photos Quote/Streaker Fact Panel Death Area Intro Silhouette Projection Label Rail Community Object Directive Quote/Streaker Fact Panel Silhouette Projection Label Rail Content Info & Photos Community Object Directive Wishing Tree Directive Wishing Tree Directive Wishing Tree Screen Wish Wind Wall Content Info & Photos
05A.01.GR11	D	Content Info & Photos	07A.01.GR02	Е	Otherworld UV Directive
05A.01.GR08 05A.01.GR09 05A.01.GR10 05A.01.GR11 05A.01.GR12	AV3 D D D	Silhouette Projection Story 2 Projection Mapping Content Info & Photos Content Info & Photos Content Info & Photos	06A.01.GR13 06A.01.GR14 07A.01.GR01 07A.01.GR02 07A.01.GR03	AV3 D D E D	Wish Wind Wall Content Info & Photos Content Info & Photos Otherworld UV Directive Quote/Streaker Fact Panel
05A.01.GR13 05A.01.GR14 05A.01.GR15 05A.01.GR16	D G D E	Content Info & Photos Indoor Wayfinding Quote/Streaker Fact Panel Peppers Ghost Wall Directive	07A.01.GR04 07A.01.GR05 07A.01.GR06	D E D	Content Info & Photos Otherworld UV Directive Quote/Streaker Fact Panel



Caroline Siavichay

PROJECT	Heal Harm Protect
CLIENT	National Museum of Ireland
DATE	12.06.23
GRAPHIC TYPE	
GRAPHIC NO.	
SCALE	
NOTES	

KEY PLAN



PAGE NO.

29

School of Graduate Studies

Graphic Schedule


GRAPHIC #	SPEC #	DESCRIPTION
08A.01.GR01	G	Exterior Wayfinding Installation
08A.01.GR02	G	Exterior Wayfinding Installation
08A.01.GR03	G	Exterior Wayfinding Installation
08A.01.GR04	G	Exterior Wayfinding Installation
08A.01.GR05	G	Exterior Wayfinding Installation
08A.01.GR06	G	Exterior Wayfinding Installation
08A.01.GR07	G	Exterior Wayfinding Installation
08A.01.GR08	G	Exterior Wayfinding Installation
08A.01.GR09	G	Exterior Wayfinding Installation



Caroline Siavichay

PROJECT	Heal Harm Protect
CLIENT	National Museum of Ireland
DATE	12.06.23
GRAPHIC TYPE	
GRAPHIC NO.	
SCALE	
NOTES	

KEY PLAN



PAGE NO.



Graphic Specs

Туре	Description
Α	High resolution ink jet print mounted to 1/4" sintra with overlamination, print to wrap returns
В	Custom wrought iron
C	Screen print on 2" frosted acrylic
D	High resolution ink jet print mounted to 2" sintra with overlamination, print to wrap returns
Е	Screen print on metallic vinyl
F	High resolution ink jet print on vinyl with overlamination, matte
G	Frosted blue glass with custom interior gold lettering, lit internally

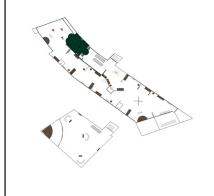


Caroline Siavichay

PROJECT	Heal Harm Protect
CLIENT	National Museum of Ireland
DATE	12.06.23
GRAPHIC TYPE	
GRAPHIC NO.	
SCALE	

NOTES

KEY PLAN



PAGE NO.



AV Schedule

Туре	Code	Description	Manufacturer	Image
AV1	AV1.01	Interactive LED sensor flooring	Sensacell	
AV2	AV2.01	Motion sensor smart glass	Gauzy	Adhesive Interlayer Glass PDLC Film With PET-ITO
AV3	AV3.01 AV3.02 AV3.03 AV3.04 AV3.05 AV3.06	Laser Projector	Optoma	
AV4	AV4.01 AV4.02 AV4.03 AV4.04 AV4.05	15.5" Touch Screen	Elo	BB - 1



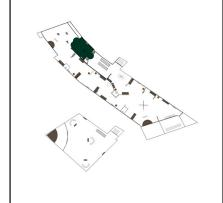
Caroline Siavichay

PROJECT	Heal Harm Protect
CLIENT	National Museum of Ireland
DATE	12.06.23
GRAPHIC TYPE	
GRAPHIC NO.	

NOTES

SCALE

KEY PLAN



PAGE NO.



Material Schedule

Material	Code	Area	Description
Carpet	M01 M02	01A - 06A 07A	Rose Brand Event Carpet, Royal Blue,(or equivalent) Rose Brand Glitter Event Carpet, Silver (or equivalent)
Stone	M03	01A	Stacked field stone with mortar
Wallpaper	M04 M05 M14	02A - 06A 03A - 05A 07A	Modern Limewash Wallpaper. Timberlea Interiors Distressed red brick peel and stick, Home Depot Metallic Silver forest wallpaper, Lionheart Wallpaper
Iron	M06	01A	Custom wrought iron sign "Cead Mile Failte"
Wood	M07 M12 M15 M19	01A - 07A 02A - 06A 01A - 07A 02A, 05A, 07A	Frame flats dry walled with a #5 plaster finish Dyke's 253 back band moulding Dyke's 424 base moulding Wood veneer pressed plywood
Metal	M08	03A - 06A	Metallic gold powder coated stainless steel
Plastic	M09 M10 M18	06A 07A 07A	Custom cast plastic tree Vacuform plastic stone texture tiled wall application Vacuform plastic stone campfire base
Paper	M11	01A - 06A	Procedes Chenel paper ceiling drop stripe
Acrylic	M13	01A - 07A	1/2" frosted acrylic sheet
Paint	M16 M17 M18	02A, 05A 07A 07A	Colourtrend Ceramic Matt in Christmas Wreath Colourtrend Ceramic Matt in Dolmen Dulux Duramax Metalli Silver Finish



Caroline Siavichay

PROJECT	Heal Harm Protect
CLIENT	National Museum of Ireland
DATE	12.06.23
GRAPHIC TYPE	
GRAPHIC NO.	
SCALE	
NOTES	

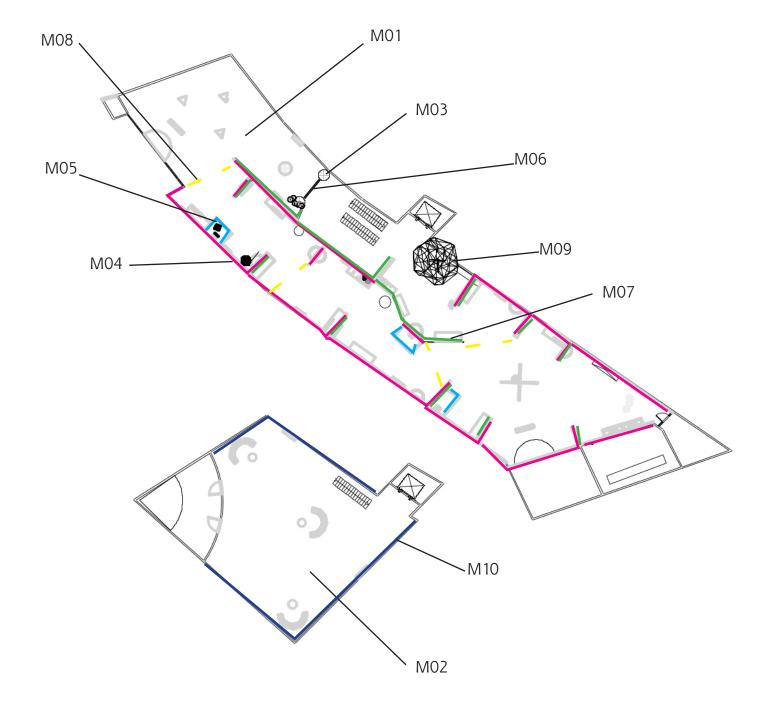
KEY PLAN



PAGE NO.



Material Plan



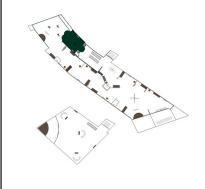


Caroline Siavichay

PROJECT	Heal Harm Protect
CLIENT	National Museum of Ireland
DATE	12.06.23
GRAPHIC TYPE	
GRAPHIC NO.	
SCALE	

NOTES

KEY PLAN



PAGE NO.



Lighting Schedule

Name	Description	Manufacturer	Image
T1	Track mouted spot	existing in space	
T2	Recessed downlights	existing in space	
C1	Golden Branch Chandelier	Balder Lighting	
J1	LED Mini track spotlights	Elumalight	
G1	Maverick Silens 2 Water Gobo	Chauvet	
G2	Well Gobo Fire Effect	Chauvet	
FX1	FauxFire LED and Steam	Technifex	FauxFIRE



Caroline Siavichay

PROJECT	Heal Harm Protect
CLIENT	National Museum of Ireland
DATE	12.06.23

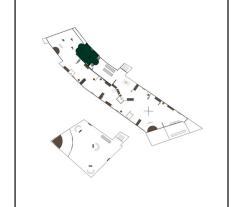
GRAPHIC TYPE

GRAPHIC NO.

SCALE

NOTES

KEY PLAN



PAGE NO.



Artifact List

BUILDING A VILLAGE A1.01 Horse Skull A1.02 Saint Anthony Medal A1.03 Statuette A1.04 Assortment of silver coins A1.05 Clay pipe A1.06 Shoe A1.07 Saint Joseph Medal A1.08 Saint Brigid Medal A1.09 Holy water vial MARRIAGE A2.01 Hope chest A2.02 Chair A2.03 Lace veil A2.04 Handkerchief A2.05 Handkerchief A2.06 Handkerchief A2.07 Bridal shoes A2.08 Collection of sixpence A2.09 Table A2.10 Ceramic dish set A2.11 Horseshoe A2.12 Horseshoe A2.13 Handfasting cord A2.14 Goblet set A2.15 Wedding bell A2.16 Embroidery A2.17 Lace doily A2.18 Grooms shoes A2.19 Costmetics case A2.20 Vintage whiskey bottle

A3.01 Iron tongs A3.02 Cradle A3.03 Red ribbon A3.04 Wooden night stand A3.05 Tin pitcher A3.06 Ceramic butter dish A3.07 Candle holder A3.08 Iron charm A3.09 Wooden chair A3.10 Rosary beads A3.11 Rosary beads A3.12 Rosary beads A3.13 Tin bucket A3.14 Shovel A3.15 Blanket A3.14 Holy water vial A3.15 Butter churn A3.16 St.Brigids Cloak A3.17 Man's shirt A3.18 Butter print
A4.01 Hearth tool set A4.02 St. Brigid's Cross A4.03 St. Brigid's Cross A4.04 Bridie Doll A4.05 Bread box A4.06 Maypole ribbons A4.07 Girl's dress A4.08 Goblet set A4.09 Torch A4.10 Plow A4.11 Hoe A4.12 Rake A4.13 Feed bag A4.14 Feeding trough A4.15 Grinding stone

A4.16 Mortar and pestle

A4.17 Scythe

FESTIVAL (CONT'D) A4.19 Turnip lantern A4.20 Samhein mask A4.21 Samhein mask A4.22 Samhein mask A4.23 Chestnut necklace A4.24 Rosehip necklace A4.25 Children's conkers A4.26 Bairin breac ring A4.27 Bairin breac ring A4.28 Candle holder A4.29 Hallowe'en cross A4.30 Hallowe'en cross **DEATH** A5.01 Straw mat A5.02 Hearth tool set A5.03 Candle holder A5.04 Crucifix A5.05 Crucifix A5.06 Milk pail A5.06 Milk pitcher A5.07 Clock A5.08 Mirror A5.09 Grieving veil A5.10 Chair A5.11 Bee keeping tools A5.12 Hive box A5.13 Rosary beads A5.14 Cloughtie A5.15 Holy water vial

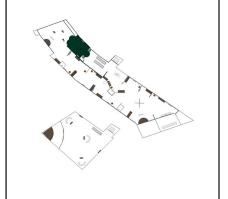
COMMUNITY SOURCED
A6.01 Wedding dress
A6.02 Saffron kilt and uilleann pipes
A6.03 Christening dress and bonnet
A6.04 Baby blanket
A6.05 Homemade samhein costume
A6.06 Journal and handwritten letter



Caroline Siavichay

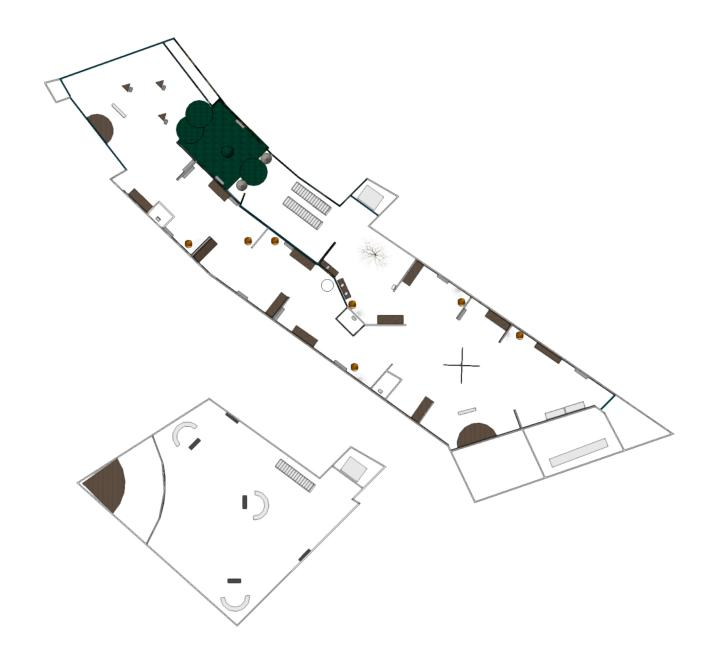
PROJECT	Heal Harm Protect
CLIENT	National Museum of Ireland
DATE	12.06.23
GRAPHIC TYPE	
GRAPHIC NO.	
SCALE	
NOTES	

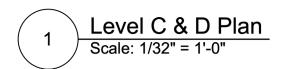
KEY PLAN



PAGE NO.









Caroline Siavichay

PROJECT Heal Harm Protect

CLIENT National Museum of Ireland

DATE 12.06.23

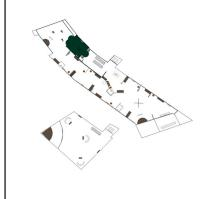
GRAPHIC TYPE

GRAPHIC NO.

SCALE

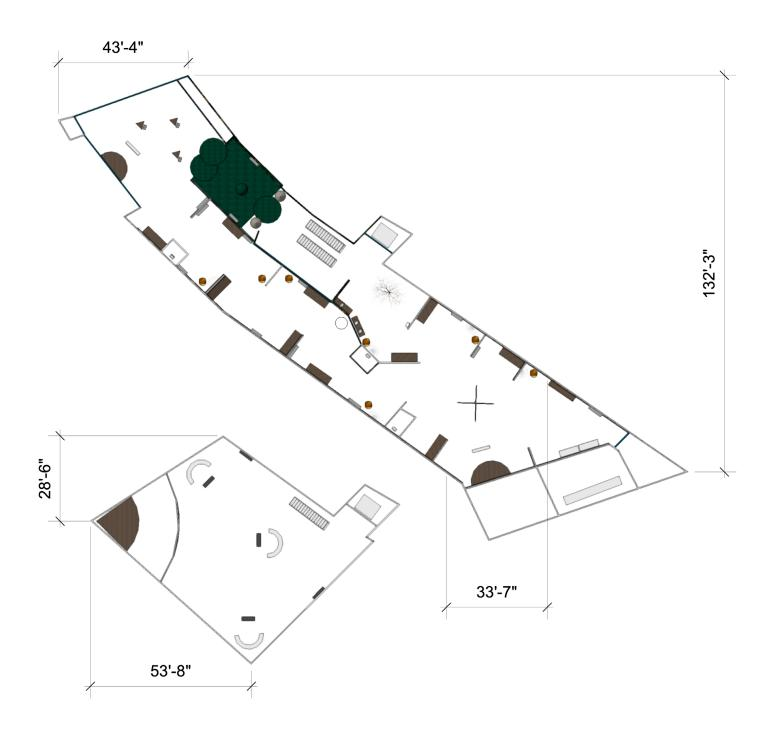
NOTES

KEY PLAN



PAGE NO.









Caroline Siavichay

PROJECT Heal Harm Protect

CLIENT National Museum of Ireland

DATE 12.06.23

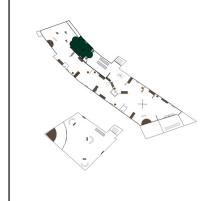
GRAPHIC TYPE

GRAPHIC NO.

SCALE

NOTES

KEY PLAN



PAGE NO.



Graphic Location Plan





Caroline Siavichay

PROJECT Heal Harm Protect

CLIENT National Museum of Ireland

DATE 12.06.23

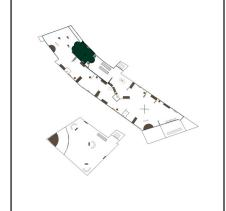
GRAPHIC TYPE

GRAPHIC NO.

SCALE

NOTES

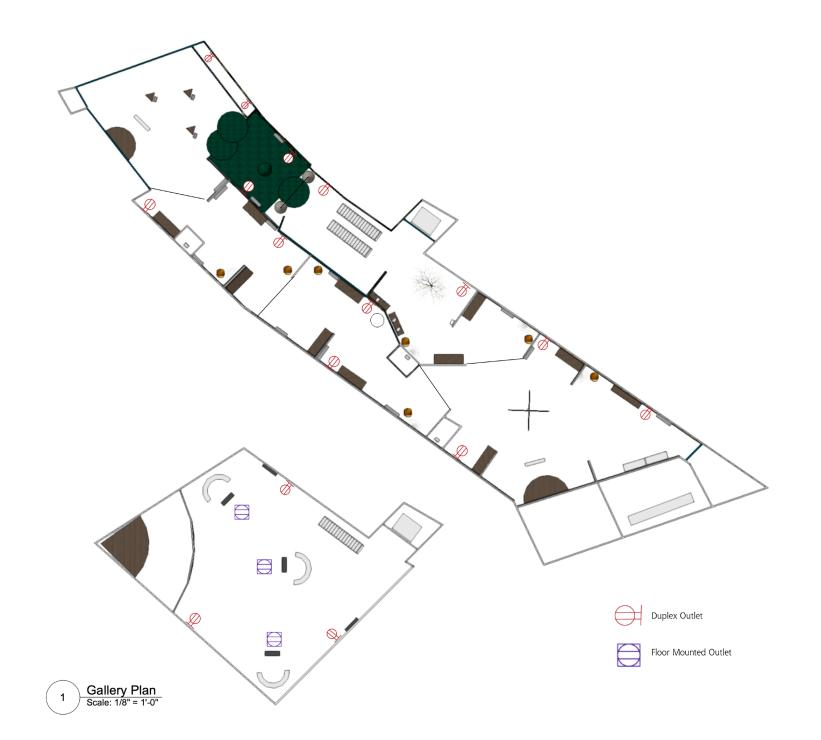
KEY PLAN



PAGE NO.



Power & Data Plan





Caroline Siavichay

PROJECT Heal Harm Protect National Museum CLIENT of Ireland 12.06.23

GRAPHIC TYPE

GRAPHIC NO.

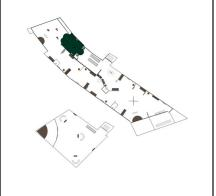
SCALE

DATE

NOTES

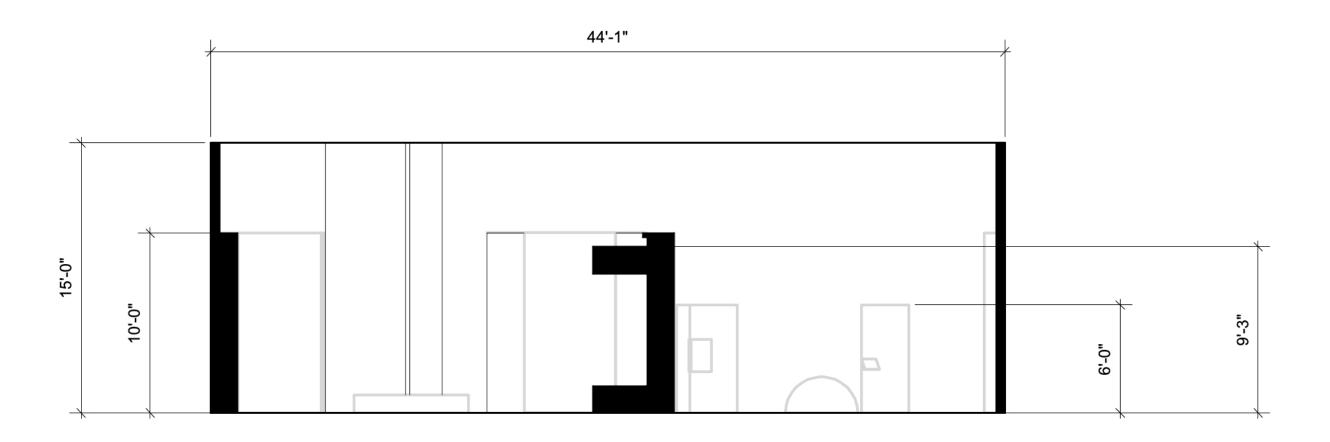
- Not to scale

KEY PLAN



PAGE NO.





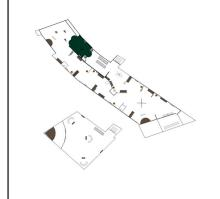
1 Level C Section
Scale: 3/16" = 1'-0"



Caroline Siavichay

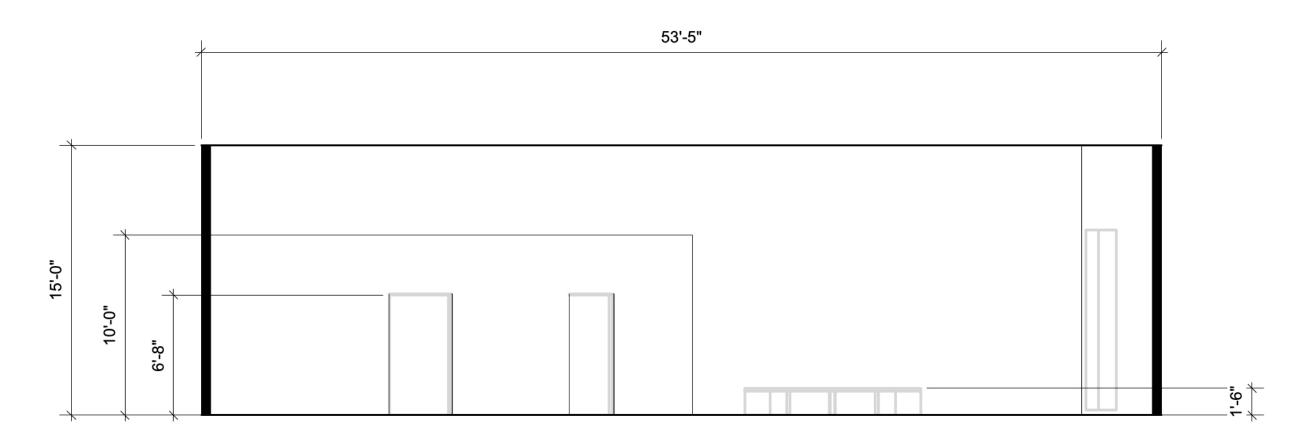
PROJECT	Heal Harm Protect
CLIENT	National Museum of Ireland
DATE	12.06.23
GRAPHIC TYPE	
GRAPHIC NO.	
SCALE	
NOTES	

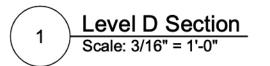
KEY PLAN



PAGE NO.





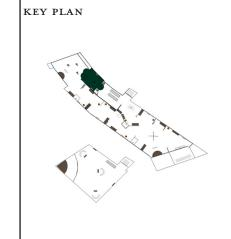




Caroline Siavichay

PROJECT	Heal Harm Protect
CLIENT	National Museum of Ireland
DATE	12.06.23
GRAPHIC TYPE	
GRAPHIC NO.	
SCALE	

NOTES



PAGE NO.





Graphic Systems

Color Palette & Typography

Eagle Lake


ABCDEFGHIJKLMNOPQRSTUVWXYZ abcdefghijklmnopqrstuvwxyz 1234567890 !@#\$%^&*()

MRS EAVES

ABCDEFGHIJKLMNOPQRSTUVWXYZ
ABCDEFGHIJKLMNOPQRSTUVWXYZ
1234567890 !@#\$%^&*()

Shannon Pro

ABCDEFGHIJKLMNOPQRSTUVWXYZ abcdefghijklmnopqrstuvwxyz 1234567890!@#\$%^&*()



COOL GRAY 1

1815 C

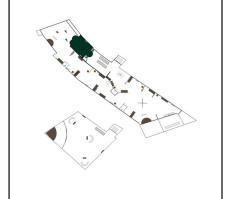
BLACK 6



Caroline Siavichay

PROJECT	Heal Harm Protect
CLIENT	National Museum of Ireland
DATE	12.06.23
GRAPHIC TYPE	
GRAPHIC NO.	
SCALE	
NOTES	


KEY PLAN




PAGE NO.




Graphic Look & Feel











Caroline Siavichay

PROJECT Heal Harm Protect National Museum CLIENT of Ireland 12.06.23 DATE GRAPHIC TYPE

GRAPHIC NO.

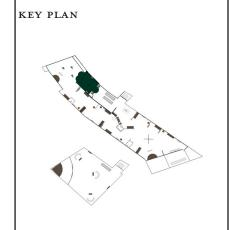
SCALE

NOTES









PAGE NO.





Heal Harm Protect



Heal Harm Protect



Heal Harm Protect







Caroline Siavichay

PROJECT Heal Harm Protect

CLIENT National Museum of Ireland

DATE 12.06.23

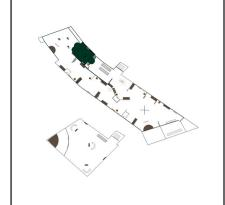
GRAPHIC TYPE

GRAPHIC NO.

SCALE

NOTES

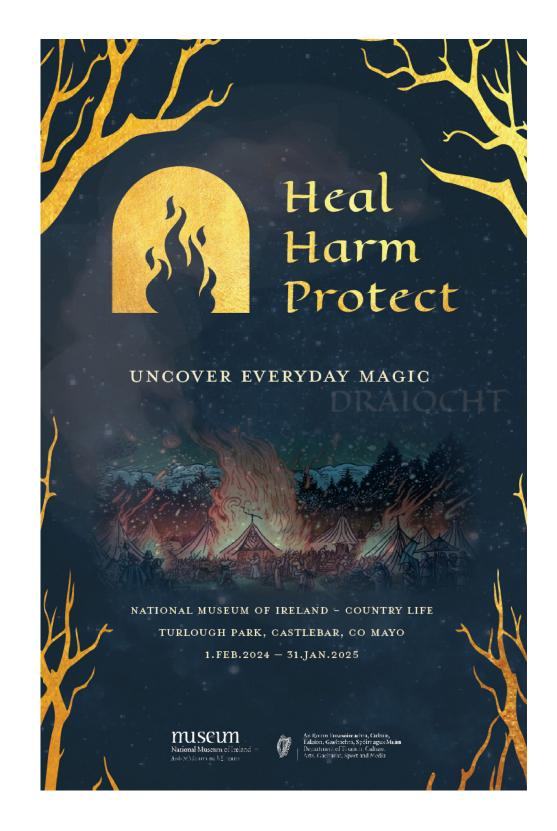
KEY PLAN



PAGE NO.



Poster & Marketing Collateral









Caroline Siavichay

PROJECT Heal Harm Protect

CLIENT National Museum of Ireland

DATE 12.06.23


GRAPHIC TYPE

GRAPHIC NO.

SCALE

NOTES

KEY PLAN



PAGE NO.



Post Engagement Collateral



Folk Aid Kit

Visitors will have the option to purchase Folk Aid Kits in the museum gift shop. Each Folk Aid Kit is aimed at a specific day: a wedding, a birth or a holiday. They are small wooden boxes filled with many items that are needed to carry out Irish folk customs and rituals associated with that day. All items in the boxes have been crafted by a local maker/artist.



Caroline Siavichay

PROJECT	Heal Harm Protect
CLIENT	National Museum of Ireland
DATE	12.06.23
GRAPHIC TYPE	

GRAPHIC NO.

SCALE

NOTES

KEY PLAN



PAGE NO.



Post Engagement Collateral



Winter Solstice Candle

In ancient times, the Winter Solstice, known as Meán Geimhridh (pronounced Mawn G+ev+ree) was one of the darkest and most pivotal times of the year.

From the 19th to the 31st of December, the people of Ireland held the belief that the sun came to a standstill, plunging the world into its darkest nights, but that the flickering flames of a burning log or, in later times, the flame of a candle could influence the sun to resume its course.

Light was sacred during this time, as it meant warmth after the cold of winter, and warmth meant life. Keeping a candle in your window during this dark period also came to serve as a signal that anyone feeling cold, weary, or in need would discover hospitality indoors.

May this Winter Solstice candle fill your home with life, warmth and a light that overcomes the darkness.



Seasonal Traditions

Visitors will have the option to purchase individual, seasonal folk rituals in the museum gift shop. These will rotate throughout the year to reflect the current season, which encourages repeat contact with the community. The aim of these seasonal rituals is to provide a personal experience that connects visitors to the pivotal role that the changing of seasons plays in Irish folk customs and beliefs. Pictured here is the Winter Solstice Candle which is available from 1 November to Jan 1.



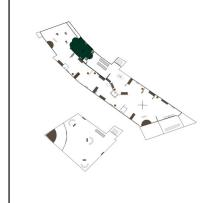
Caroline Siavichay

PROJECT	Heal Harm Protect
CLIENT	National Museum of Ireland
DATE	12.06.23
GRAPHIC TYPE	
GRAPHIC NO.	

NOTES

SCALE

KEY PLAN



PAGE NO.



Post Engagement Collateral









Fireside Seanchaí:

The Tale of a Friend







Caroline Siavichay

PROJECT Heal Harm Protect

CLIENT National Museum of Ireland

DATE 12.06.23


GRAPHIC TYPE

GRAPHIC NO.

SCALE

NOTES

KEY PLAN



PAGE NO.

50



Fireside Seanchaí

In the Marriage, Birth and Festival areas, there will be brick booths with an interactive screen inside. On the back wall, there will be a fire gobo projection giving the impression of a hearth fire. On the side wall, there will also be a content graphic giving information about the tradition of the seanchai, who are the fireside storytellers of Ireland. On the interactive touch screen, visitors will be encouraged to respond to one of the prompt questions on the screen by recording their own short story about a day in their own life related to the content area (marriage, birth or festival). This story will later be shared with another visitor. Once they finish recording, they will receive a small card with a QR code on it that will allow them to listen to a story that another visitor to the booth has recorded. This is also how their story will be shared with another visitor.

Graphic Family

















Caroline Siavichay

PROJECT Heal Harm Protect

CLIENT National Museum of Ireland

DATE 12.06.23

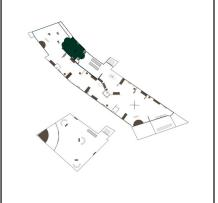
GRAPHIC TYPE

GRAPHIC NO.

SCALE

NOTES


KEY PLAN



PAGE NO.



Exhibit Intro Image





Caroline Siavichay

PROJECT	Heal Harm Protect
CLIENT	National Museum of Ireland
DATE	12.06.23
GRAPHIC TYPE	A & B
GRAPHIC NO.	01A.01.GR03-04
SCALE	
NOTES	

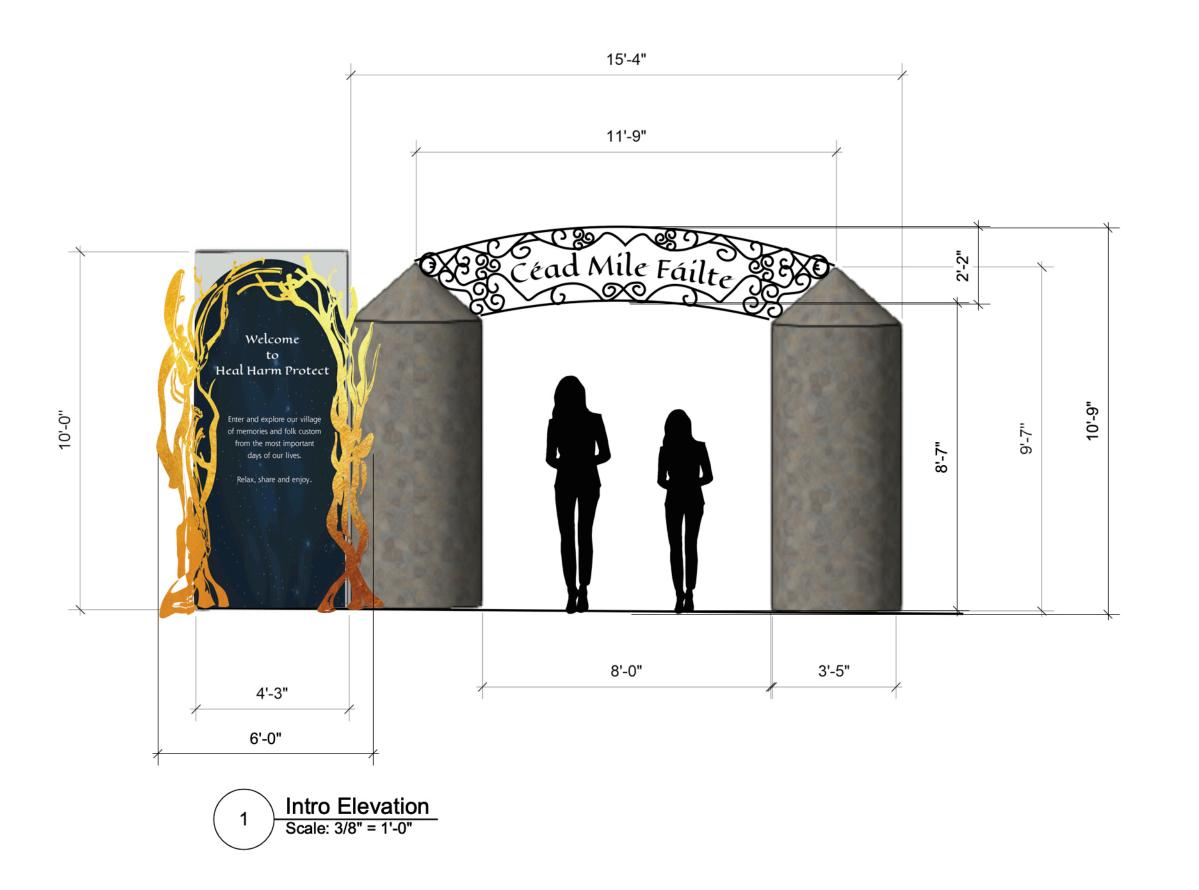
KEY PLAN



PAGE NO.



Exhibit Intro Elevation

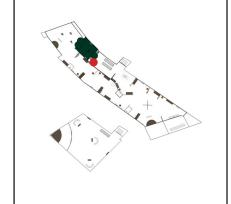




Caroline Siavichay

PROJECT	Heal Harm Protect
CLIENT	National Museum of Ireland
DATE	12.06.23
GRAPHIC TYPE	A & B
GRAPHIC NO.	01A.01.GR03-04
SCALE	3/8" = 1'
NOTES	

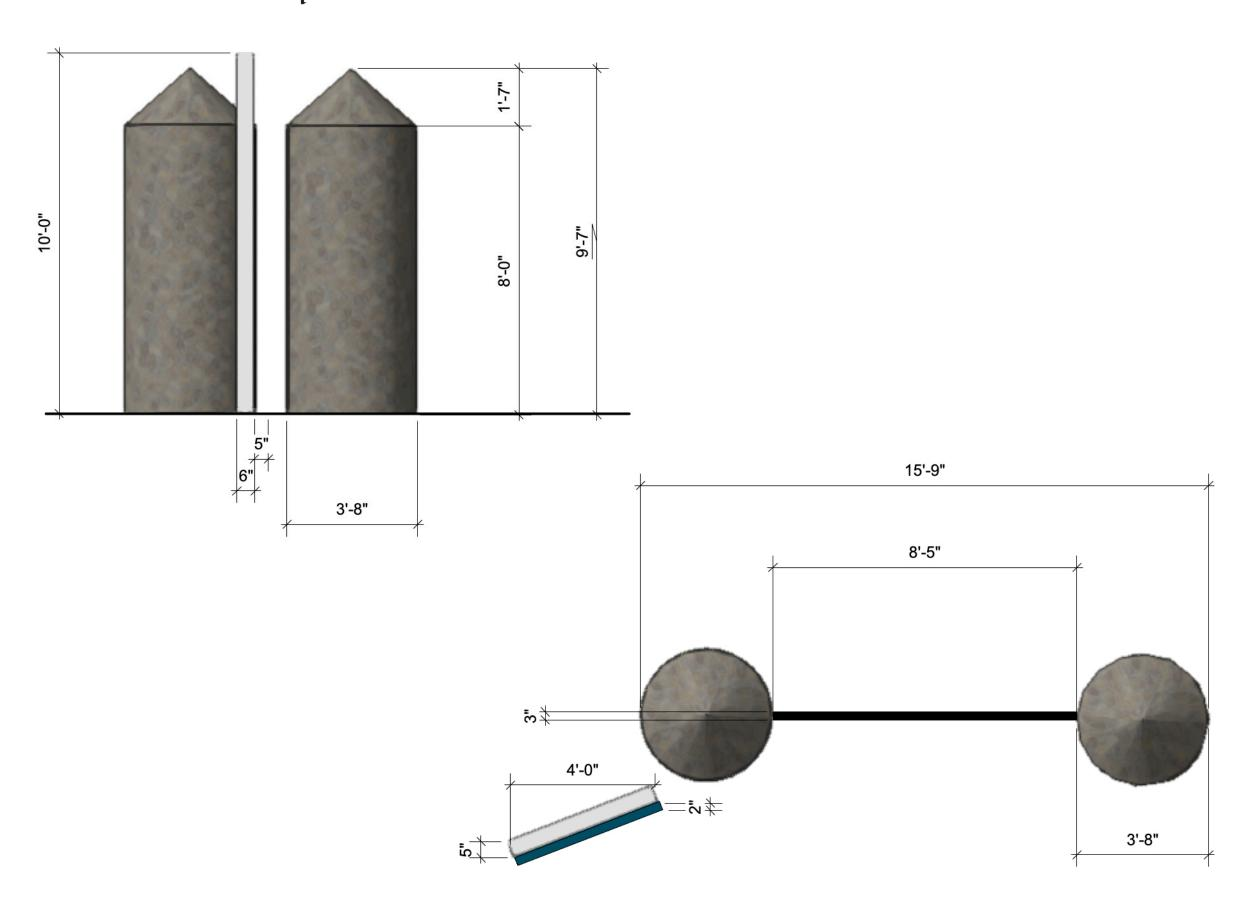
KEY PLAN



PAGE NO.



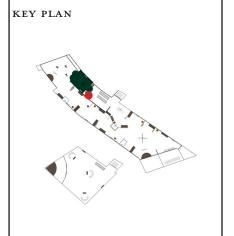
Exhibit Intro Side & Top View





Caroline Siavichay

PROJECT	Heal Harm Protect
CLIENT	National Museum of Ireland
DATE	12.06.23
GRAPHIC TYPE	A & B
GRAPHIC NO.	01A.01.GR03-04
SCALE	3/8" = 1'
NOTES	



PAGE NO.

School of Graduate Studies

Area Intro Sign Image

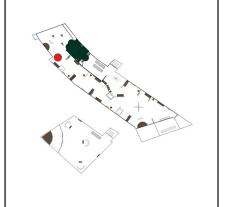




Caroline Siavichay

PROJECT	Heal Harm Protect
CLIENT	National Museum of Ireland
DATE	12.06.23
GRAPHIC TYPE	С
GRAPHIC NO.	03A.01.GR01
SCALE	
NOTES	

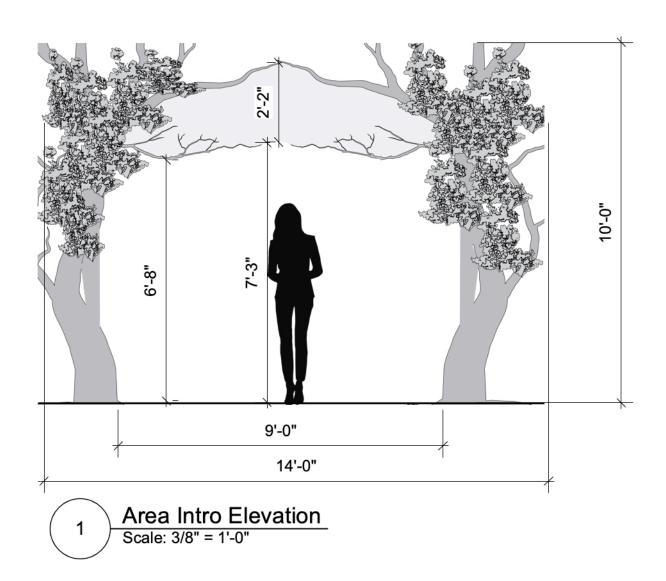
KEY PLAN

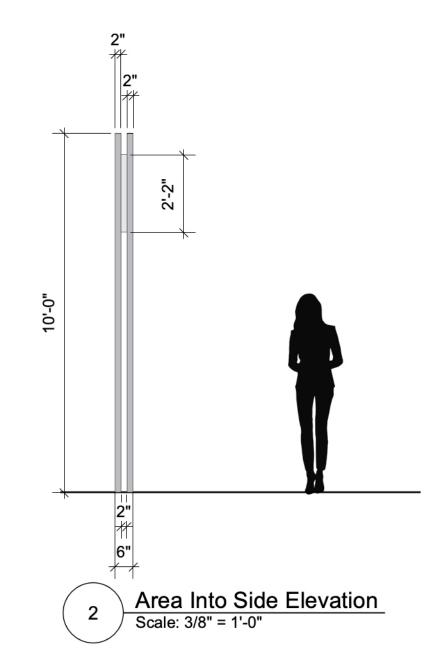


PAGE NO.



Area Intro Sign







Caroline Siavichay

PROJECT Heal Harm Protect National Museum CLIENT of Ireland 12.06.23

GRAPHIC TYPE (

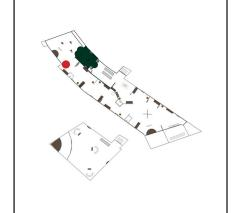
03A.01.GR01 GRAPHIC NO.

3/8" = 1' SCALE

NOTES

DATE

KEY PLAN



PAGE NO.

56

School of Graduate Studies

Content Graphics

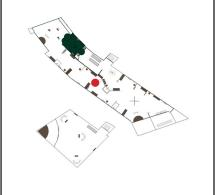




Caroline Siavichay

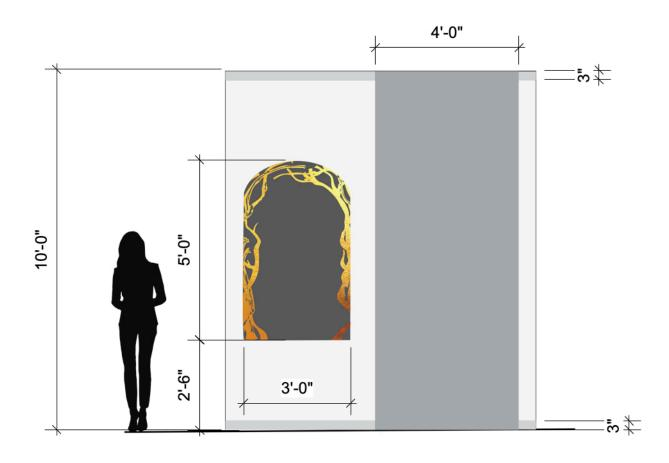
PROJECT	Heal Harm Protect
CLIENT	National Museum of Ireland
DATE	12.06.23
GRAPHIC TYPE	D
GRAPHIC NO.	04A.01.GR03-04
SCALE	
NOTES	

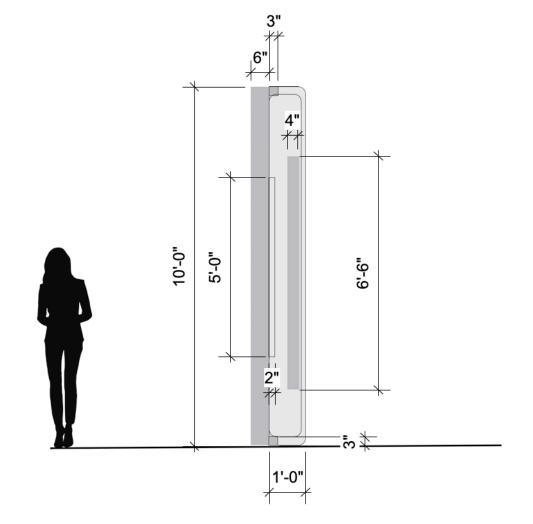
KEY PLAN



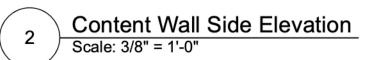
PAGE NO.







1 Content Wall Elevation
Scale: 3/8" = 1'-0"

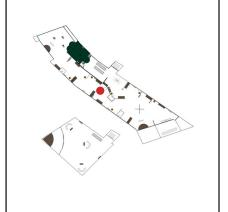




Caroline Siavichay

	PROJECT	Heal Harm Protect
[CLIENT	National Museum of Ireland
[]	DATE	12.06.23
(GRAPHIC TYPE	D
	GRAPHIC NO.	04A.01.GR03-04
5	SCALE	3/8" = 1'
1	NOTES	


KEY PLAN



PAGE NO.



Label Rail Image

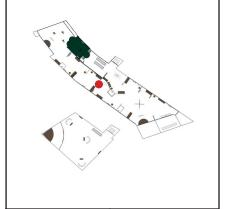




Caroline Siavichay

PROJECT	Heal Harm Protect
CLIENT	National Museum of Ireland
DATE	12.06.23
GRAPHIC TYPE	D
GRAPHIC NO.	04A.01.GR08
SCALE	
NOTES	

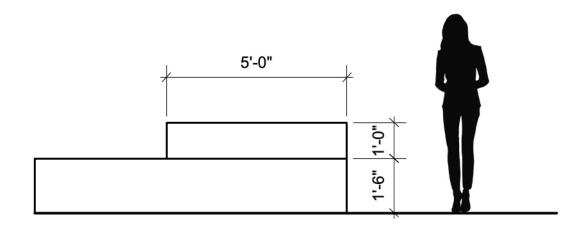
KEY PLAN

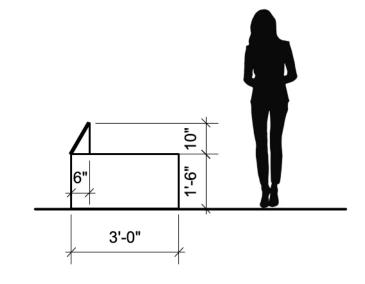


PAGE NO.



Label Rail Elevation and Side View





Label Rail Elevation Scale: 3/8" = 1'-0"

Label Rail Side Elevation
Scale: 3/8" = 1'-0"



Caroline Siavichay

PROJECT Heal Harm Protect National Museum CLIENT of Ireland 12.06.23

GRAPHIC TYPE D

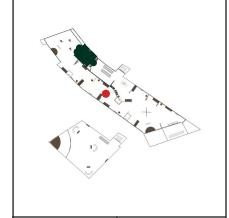
04A.01.GR08 GRAPHIC NO.

3/8" = 1' SCALE

NOTES

DATE

KEY PLAN



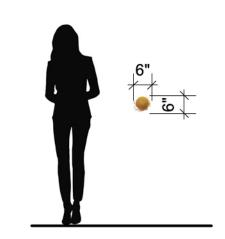
PAGE NO.

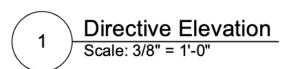


Directive Image and Elevation











Caroline Siavichay

PROJECT Heal Harm Protect

CLIENT National Museum of Ireland

DATE 12.06.23

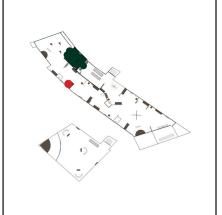
GRAPHIC TYPE E

GRAPHIC NO. 03A.01.GR16

SCALE 3/8" = 1'

NOTES


KEY PLAN



PAGE NO.



Exterior Wayfinding Image

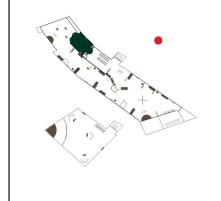




Caroline Siavichay

PROJECT	Heal Harm Protect
CLIENT	National Museum of Ireland
DATE	12.06.23
GRAPHIC TYPE	G
GRAPHIC NO.	08A.01.GR01
SCALE	
NOTES	

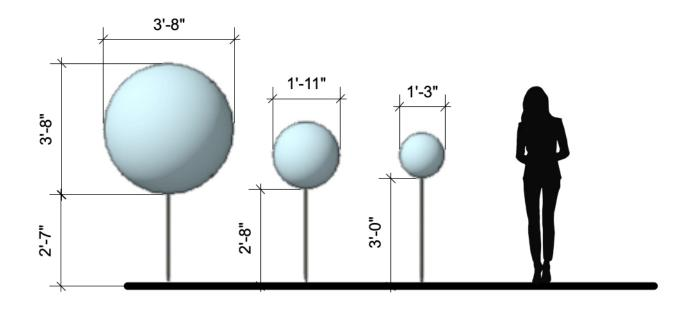
KEY PLAN



PAGE NO.



Exterior Wayfinding Elevation



1 Outdoor Wayfinding Elevation
Scale: 3/8" = 1'-0"



Caroline Siavichay

PROJECT Heal Harm Protect

CLIENT National Museum of Ireland

DATE 12.06.23

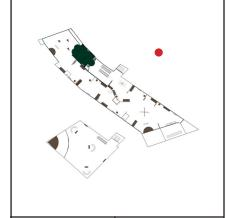
GRAPHIC TYPE G

GRAPHIC NO. 08A.01.GR01

SCALE 3/8'' = 1'

NOTES

KEY PLAN



PAGE NO.



Interior Wayfinding Image

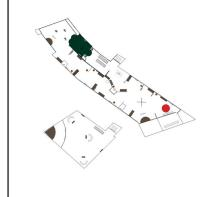




Caroline Siavichay

PROJECT	Heal Harm Protect
CLIENT	National Museum of Ireland
DATE	12.06.23
GRAPHIC TYPE	G
GRAPHIC NO.	05A.01.GR14
SCALE	
NOTES	

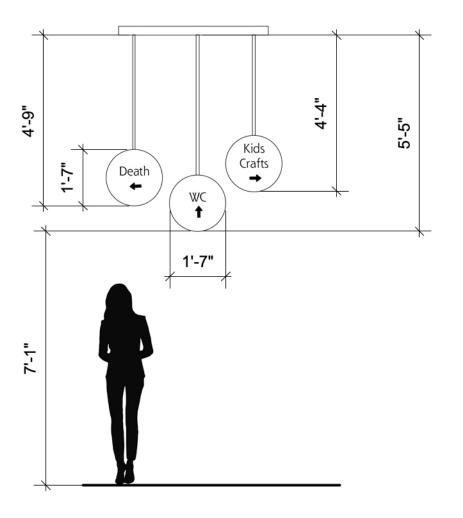
KEY PLAN

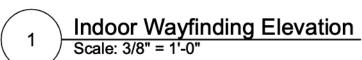


PAGE NO.



Interior Wayfinding Elevation







Caroline Siavichay

PROJECT Heal Harm Protect

CLIENT National Museum of Ireland

DATE 12.06.23

DATE 1

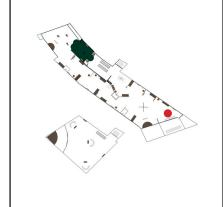
GRAPHIC TYPE G

GRAPHIC NO. 05A.01.GR14

SCALE 3/8'' = 1'

NOTES

KEY PLAN



PAGE NO.





Exhibition Detailing

Area 1: Marriage



Something Old, Something New

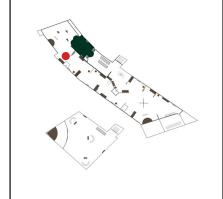
Marriage is the first space that is meant to feel as though it is the interior of a home, as each home interior area is based around a special day in the home. After entering through a golden archway of trees, visitors will see limstone-washed walls. Hanging from the ceiling will be golden branch chandeliers, meant to symbolize the peat and rush torches traditionally used to light homes. They will also see large stone panels with main quotes/pull out facts cut into the stone. These quotes/facts will be backlit in a way that makes them seem to flicker like a fire in a stone hearth. There will also be content info graphic panels shaped like rounded windows on the walls. These give in depth information about the customs and beliefs related to the artifacts on display. There will also be display cases with artifacts related to weddings and marriage. On the back wall inside the display case, there will be projected silhouettes interacting with the artifacts. Visitors will also be able to view special related items collected from the local community and hear first hand accounts about them. They will also be able to record their own stories in the Fireside Seanchai booths. The overall atmosphere is cozy and communal with a vein of magical mystery running through it.



Caroline Siavichay

PROJECT	Heal Harm Protect
CLIENT	National Museum of Ireland
DATE	12.06.23
GRAPHIC TYPE	
GRAPHIC NO.	
SCALE	
NOTES	

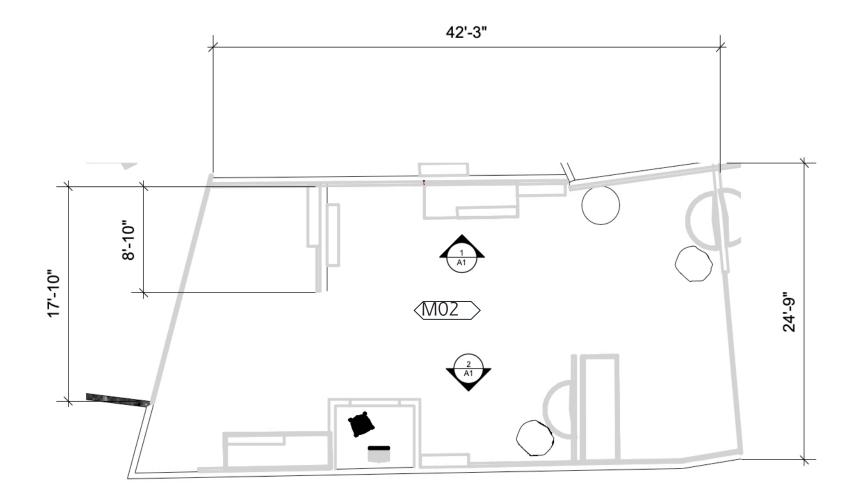
KEY PLAN



PAGE NO.



Area Detail Plan



1 Marriage Area Detail Plan
Scale: 1/8" = 1'-0"



Caroline Siavichay

PROJECT Heal Harm Protect

CLIENT National Museum of Ireland

DATE 12.06.23

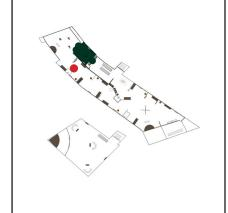
GRAPHIC TYPE

GRAPHIC NO.

SCALE

NOTES

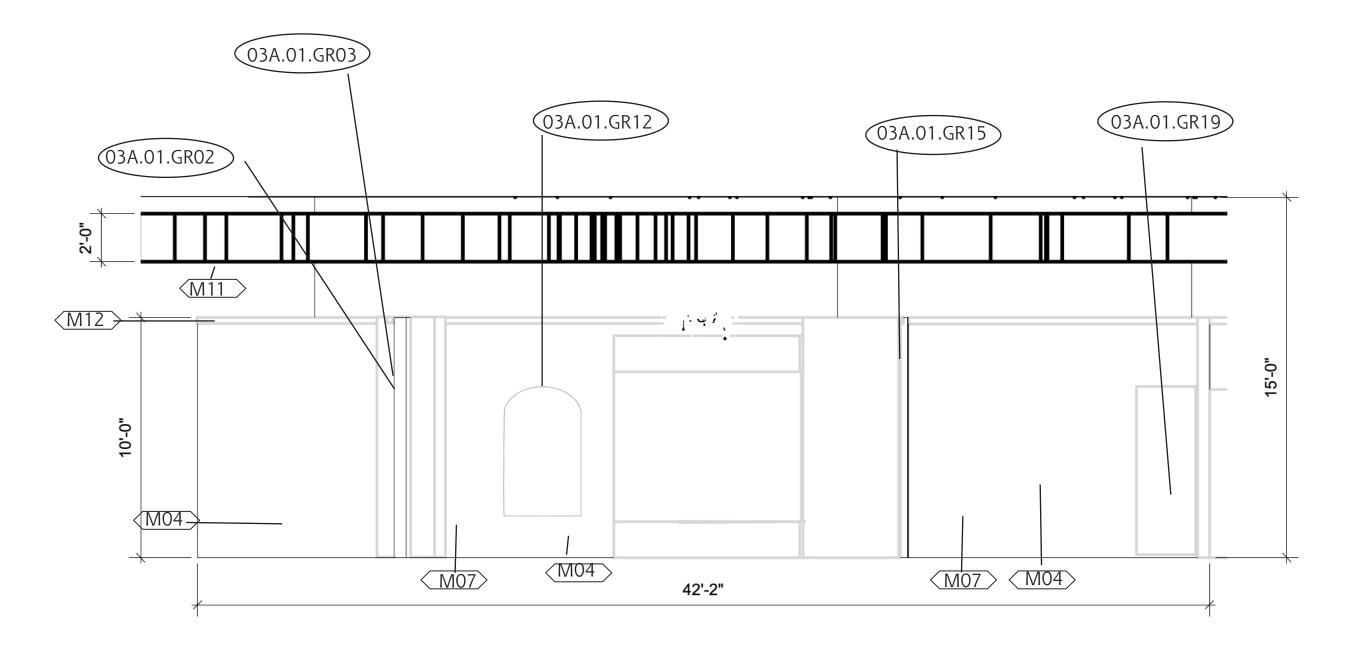
KEY PLAN



PAGE NO.



Elevations and Details



1 Marriage Left Elevation
Scale: 1/4" = 1'-0"



Caroline Siavichay

PROJECT Heal Harm Protect

CLIENT National Museum of Ireland

DATE 12.06.23

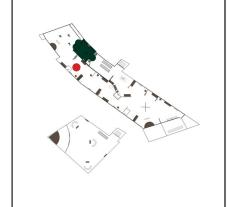
GRAPHIC TYPE

GRAPHIC NO.

SCALE

NOTES

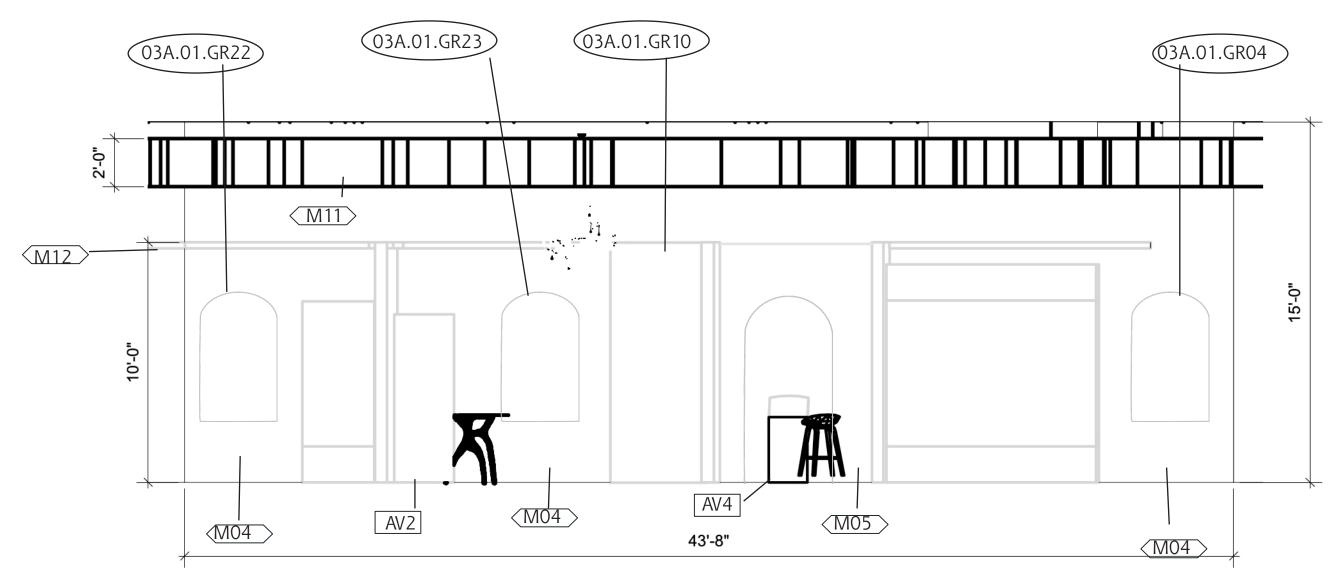
KEY PLAN



PAGE NO.



Elevations and Details



2 Marriage Right Elevation
Scale: 1/4" = 1'-0"



Caroline Siavichay

PROJECT	Heal Harm Protect
CLIENT	National Museum of Ireland
DATE	12.06.23
GRAPHIC TYPE	
GRAPHIC NO.	
SCALE	

NOTES

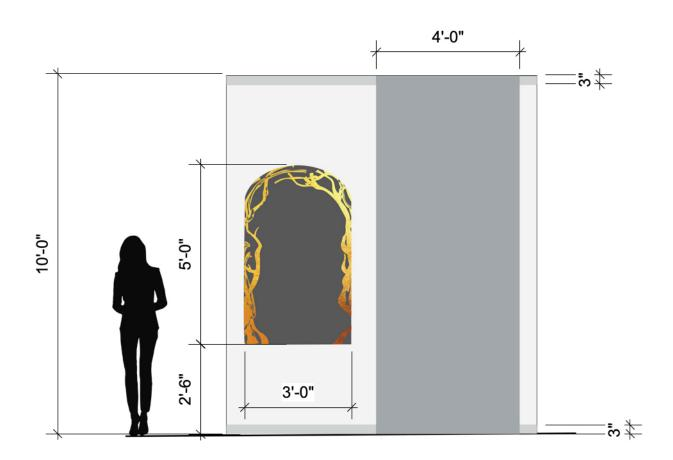
KEY PLAN



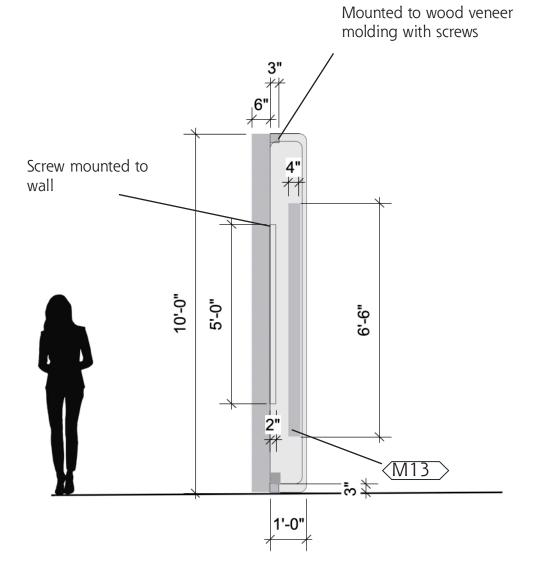
PAGE NO.



Content Graphics Detailing



1 Content Wall Elevation
Scale: 3/8" = 1'-0"



2 Content Wall Side Elevation
Scale: 3/8" = 1'-0"



Caroline Siavichay

PROJECT	Heal Harm Protect
CLIENT	National Museum of Ireland
DATE	12.06.23
GRAPHIC TYPE	
GRAPHIC NO.	
SCALE	

NOTES

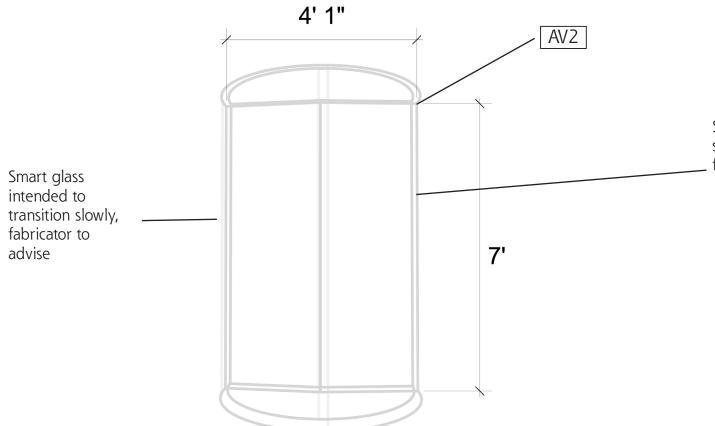
KEY PLAN



PAGE NO.



Community Object Case Detailing

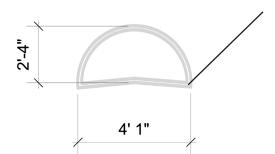


Community Object Case Elevation

Scale: 1/8" = 1'-0"

Smart glass activated by external switch in a touch-activated object, fabricator to advise

Case anchored to wall with screw mount or equivalent



2 Community Object Case Plan
Scale: 1/4" = 1'-0"



Caroline Siavichay

PROJECT Heal Harm Protect

CLIENT National Museum of Ireland

DATE 12.06.23

GRAPHIC TYPE

GRAPHIC NO.

SCALE

NOTES

KEY PLAN




PAGE NO.



Area 2: The Otherworld







Beyond the Veil

The Otherworld is situated on a lower level than the rest of the exhibition. Upon entry visitors will see silver glittering rock walls and trees and a silver glittering carpet, as well as content information graphics that teach them about the storied history of the Otherworld and the practice of divination used to decipher messages from the fairies and ghosts who reside there. There will also be bins with small UV flashlights and directive graphics instructing visitors to take one. Attached to the end of each flashlight is a card that shows multiple Irish symbols that are hidden in UV paint around the area. Visitors are instructed to use their UV flashlights to find the hidden symbols, then use their cards to "decipher the messages" left for them through the hidden symbols. There is also a walled off performance area where visitors will experience one last traditional Irish folktale performance with interactive projection mapping. This is the most experiential space of the exhibition and has an atmosphere of otherworldly fantasy.



Caroline Siavichay

PROJECT Heal Harm Protect

CLIENT National Museum of Ireland

DATE 12.06.23

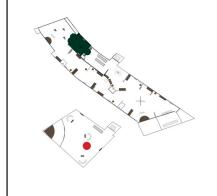
GRAPHIC TYPE

GRAPHIC NO.

NOTES

SCALE

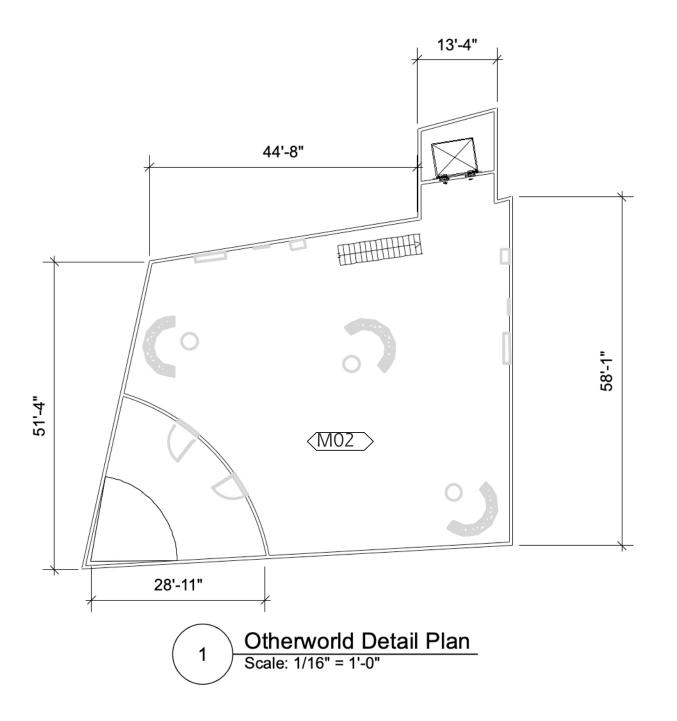
KEY PLAN



PAGE NO.



Area Detail Plan





Caroline Siavichay

PROJECT Heal Harm Protect

CLIENT National Museum of Ireland

DATE 12.06.23

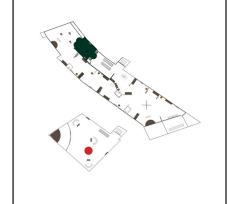
GRAPHIC TYPE

GRAPHIC NO.

SCALE

NOTES

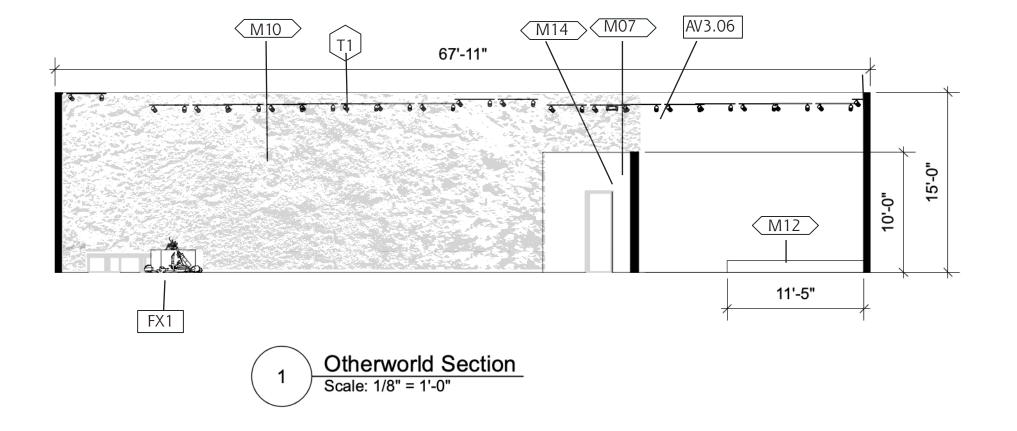
KEY PLAN



PAGE NO.



Elevations and Details

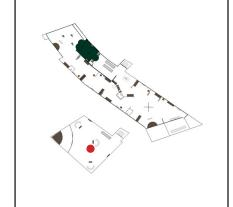




Caroline Siavichay

PROJECT	Heal Harm Protect
CLIENT	National Museum of Ireland
DATE	12.06.23
GRAPHIC TYPE	
GRAPHIC NO.	
SCALE	
NOTES	

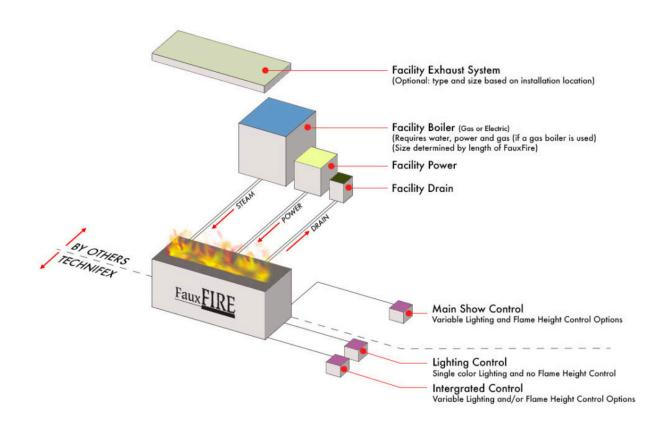
KEY PLAN

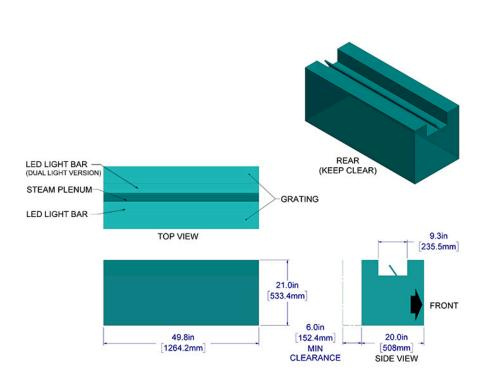


PAGE NO.



Technifex Fire Detailing







Caroline Siavichay

PROJECT Heal Harm Protect

CLIENT National Museum of Ireland

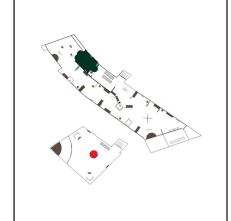
DATE 12.06.23

GRAPHIC TYPE

GRAPHIC NO.

SCALE

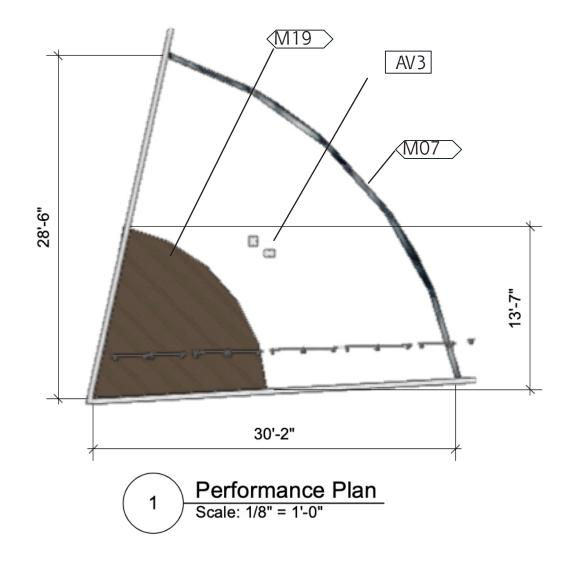
KEY PLAN

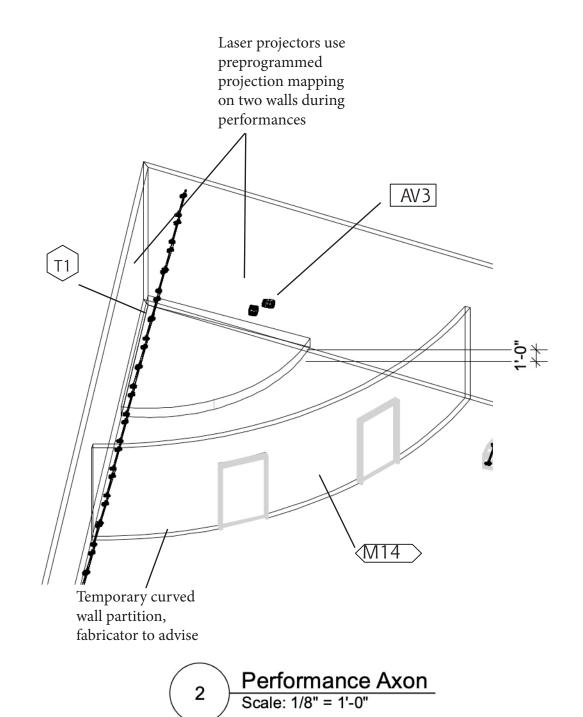


PAGE NO.



Storytelling Performance Detailing





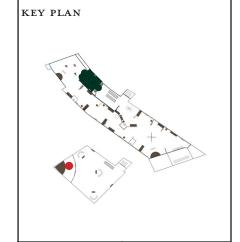


Caroline Siavichay

PROJECT	Heal Harm Protect
CLIENT	National Museum of Ireland
DATE	12.06.23
GRAPHIC TYPE	
GRAPHIC NO.	
SCALE	

1

NOTES



PAGE NO.





Graduate Thesis
MA Exhibition and Experience Design
Fashion Institute of Technology

Caroline Siavichay siavichay.caroline@gmail.com
December 2023